O +63 2 849 6000 F = 163 2 325 1675

# STATEMENT OF MANAGEMENT'S RESPONSIBILITY FOR FINANCIAL STATEMENTS



The Management of Insurance Company of North America – Philippine Branch (Management) is responsible for the preparation and fair presentation of the financial statements including the schedules attached therein for the years ended December 31, 2020 and 2019, in accordance with the prescribed financial reporting indicated therein, and for such internal control as management determines is necessary to enable the preparation of financial statements that are free from material misstatement, whether due to fraud or error.

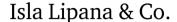
In preparing the financial statements, the Management is responsible for assessing the Company's ability to continue as a going concern, disclosing, as applicable matters related to going concern and using going concern basis of accounting unless management either intends to liquidate the Company or to cease operations, or has no realistic alternative but to do so.

The Management is responsible for overseeing the Company's financial reporting process.

The Management reviews and approves the financial statements including the schedules attached therein, and submits the same to the stockholder or members. Isla Lipana & Co., the independent auditor and appointed by the Management, has audited the financial statements of the Company in accordance with the Philippines Standards on Auditing, and in its report to the stockholders or members, has expressed its opinion on the fairness of presentation upon completion of such audit.

Sincerely,

Peter van Ratingen Country President





# **Independent Auditor's Report**

# **Insurance Company of North America**

(Incorporated in the State of Pennsylvania, U.S.A.) Philippine Branch 24th Floor, Zuellig Building Makati Avenue corner Paseo de Roxas 1226 Makati City

# **Report on the Audits of the Financial Statements**

# **Our Opinion**

In our opinion, the accompanying financial statements present fairly, in all material respects, the financial position of the Philippine Branch of Insurance Company of North America (the "Branch") as at December 31, 2020 and 2019, and its financial performance and its cash flows for the years then ended, as shown in the books maintained in the Philippines, in accordance with Philippine Financial Reporting Standards (PFRSs).

What we have audited

The financial statements of the Branch comprise:

- the statements of financial position as at December 31, 2020 and 2019;
- the statements of total comprehensive income for the years ended December 31, 2020 and 2019;
- the statements of changes in Head Office account for the years ended December 31, 2020 and 2019;
- the statements of cash flows for the years ended December 31, 2020 and 2019; and
- the notes to the financial statements, which include a summary of significant accounting policies.

# **Basis for Opinion**

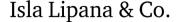
We conducted our audits in accordance with Philippine Standards on Auditing (PSAs). Our responsibilities under those standards are further described in the Auditor's Responsibilities for the Audit of the Financial Statements section of our report.

We believe that the audit evidence we have obtained is sufficient and appropriate to provide a basis for our opinion.

# Independence

We are independent of the Branch in accordance with the Code of Ethics for Professional Accountants in the Philippines (Code of Ethics), together with the ethical requirements that are relevant to our audit of the financial statements in the Philippines, and we have fulfilled our other ethical responsibilities in accordance with these requirements and the Code of Ethics.

Isla Lipana & Co., 29th Floor, Philamlife Tower, 8767 Paseo de Roxas, 1226 Makati City, Philippines T: +63 (2) 8845 2728, F: +63 (2) 8845 2806, www.pwc.com/ph





Independent Auditor's Report Insurance Company of North America (Incorporated in the State of Pennsylvania, U.S.A.) Philippine Branch Page 2

# Responsibilities of Management and Those Charged with Governance for the Financial Statements

Management is responsible for the preparation and fair presentation of the financial statements in accordance with PFRSs, and for such internal control as management determines is necessary to enable the preparation of financial statements that are free from material misstatement, whether due to fraud or error.

In preparing the financial statements, management is responsible for assessing the Branch's ability to continue as a going concern, disclosing, as applicable, matters related to going concern and using the going concern basis of accounting unless management either intends to liquidate the Branch or to cease operations, or has no realistic alternative but to do so.

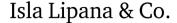
Those charged with governance are responsible for overseeing the Branch's financial reporting process.

# Auditor's Responsibilities for the Audit of the Financial Statements

Our objectives are to obtain reasonable assurance about whether the financial statements as a whole are free from material misstatement, whether due to fraud or error, and to issue an auditor's report that includes our opinion. Reasonable assurance is a high level of assurance, but is not a guarantee that an audit conducted in accordance with PSAs will always detect a material misstatement when it exists. Misstatements can arise from fraud or error and are considered material if, individually or in the aggregate, they could reasonably be expected to influence the economic decisions of users taken on the basis of these financial statements.

As part of an audit in accordance with PSAs, we exercise professional judgment and maintain professional skepticism throughout the audit. We also:

- Identify and assess the risks of material misstatement of the financial statements, whether due to fraud or error, design and perform audit procedures responsive to those risks, and obtain audit evidence that is sufficient and appropriate to provide a basis for our opinion. The risk of not detecting a material misstatement resulting from fraud is higher than for one resulting from error, as fraud may involve collusion, forgery, intentional omissions, misrepresentations, or the override of internal control.
- Obtain an understanding of internal control relevant to the audit in order to design audit procedures that are appropriate in the circumstances, but not for the purpose of expressing an opinion on the effectiveness of the Branch's internal control.
- Evaluate the appropriateness of accounting policies used and the reasonableness of accounting estimates and related disclosures made by management.
- Conclude on the appropriateness of management's use of the going concern basis of accounting and, based on the audit evidence obtained, whether a material uncertainty exists related to events or conditions that may cast significant doubt on the Branch's ability to continue as a going concern. If we conclude that a material uncertainty exists, we are required to draw attention in our auditor's report to the related disclosures in the financial statements or, if such disclosures are inadequate, to modify our opinion. Our conclusions are based on the audit evidence obtained up to the date of our auditor's report. However, future events or conditions may cause the Branch to cease to continue as a going concern.





Independent Auditor's Report Insurance Company of North America (Incorporated in the State of Pennsylvania, U.S.A.) Philippine Branch Page 3

• Evaluate the overall presentation, structure and content of the financial statements, including the disclosures, and whether the financial statements represent the underlying transactions and events in a manner that achieves fair presentation.

We communicate with those charged with governance regarding, among other matters, the planned scope and timing of the audit and significant audit findings, including any significant deficiencies in internal control that we identify during our audit.

# Report on the Bureau of Internal Revenue Requirement

Our audits were conducted for the purpose of forming an opinion on the basic financial statements taken as a whole. The supplementary information in Note 22 to the financial statements is presented for purposes of filing with the Bureau of Internal Revenue and is not a required part of the basic financial statements. Such supplementary information is the responsibility of management and has been subjected to the auditing procedures applied in our audits of the basic financial statements. In our opinion, the supplementary information is fairly stated in all material respects in relation to the basic financial statements taken as a whole.

Isla Lipana & Co.

John-John Patrick V. Lim Partner

CPA Cert. No. 83389

P.T.R. No. 0007706, issued on January 5, 2021, Makati City

SEC A.N. (individual) as general auditors 1775-A, Category A; effective until September 4, 2022

SEC A.N. (firm) as general auditors 0142-SEC, Category A; valid to audit 2020 to 2024 financial statements

TIN 112-071-386

BIR A.N. 08-000745-017-2018, issued on December 10, 2018; effective until December 9, 2021 BOA/PRC Reg. No. 0142, effective until January 21, 2023

Makati City April 13, 2021

Insurance Company of North America (Incorporated in the State of Pennsylvania, U.S.A.) Philippine Branch

Statements of Financial Position December 31, 2020 and 2019 (As shown in the books maintained in the Philippines) (All amounts in Philippine Peso)

	Notes	2020	2019
ASSET	<u>s</u>		
Cash and cash equivalents	2	296,174,032	526,553,349
Receivables, net	3	304,014,969	454,841,221
Available-for-sale securities	4	1,901,132,314	1,457,372,222
Deferred acquisition costs	9	21,489,021	42,756,609
Reinsurance assets	5,9		
Reinsurance recoverable on unpaid losses		731,769,147	212,659,374
Deferred reinsurance premiums		244,369,916	246,976,656
Property and equipment, net	6	15,775,431	28,048,009
Deferred income tax assets, net	15	78,266,989	68,548,528
Other assets	8	119,676,261	148,063,066
Total assets		3,712,668,080	3,185,819,034
LIABILITIES AND HEAD OF		<u>NT</u>	
Insurance contract liabilities	5,9		
Losses and claims payable		978,459,751	391,869,838
Reserve for unearned premiums		388,576,112	500,036,653
Due to ceding companies and reinsurers	5	507,879,761	545,741,070
Funds held for reinsurers	5,16	38,353,117	35,597,876
Accounts payable and accrued expenses	10	247,539,401	260,791,828
Deferred commission income	9	24,978,490	21,095,162
Retirement benefit obligation	11	6,466,429	6,257,747
Total liabilities		2,192,253,061	1,761,390,174
Head Office account			
Statutory deposit	4,20	509,241,378	509,241,378
Accumulated other comprehensive income	4,11	79,871,890	39,421,223
Current account		931,301,751	875,766,259
Total Head Office account		1,520,415,019	1,424,428,860
Total liabilities and Head Office account		3,712,668,080	3,185,819,034

(The notes on pages 1 to 48 are integral part of these financial statements)

(Incorporated in the State of Pennsylvania, U.S.A.)
Philippine Branch

Statements of Total Comprehensive Income For the years ended December 31, 2020 and 2019 (As shown in the books maintained in the Philippines) (All amounts in Philippine Peso)

	Notes	2020	2019
Underwriting income			
Premiums, net of returns		1,461,354,827	1,800,019,150
Reinsurance premiums ceded		(676,447,184)	(742,867,802)
Premiums retained		784,907,643	1,057,151,348
Decrease (increase) in reserve for unearned premiums, net		108,853,801	(154,619,926)
Net premiums earned	17	893,761,444	902,531,422
Commission income	9	59,556,857	46,174,501
		953,318,301	948,705,923
Underwriting expenses			
Losses and claims, net	17	173,869,406	199,731,337
Commission expenses	9	155,077,728	260,243,185
		328,947,134	459,974,522
Net underwriting income		624,371,167	488,731,401
General and administrative expenses	12	(662,482,914)	(601,615,269)
Operating loss		(38,111,747)	(112,883,868)
Finance income, net	2,4,7	72,444,510	69,563,226
Other income (loss), net	14	6,968,354	(33,205,783)
Income (loss) before income tax		41,301,117	(76,526,425)
Income tax benefit	15	7,627,443	27,143,230
Net income (loss) for the year		48,928,560	(49,383,195)
Other comprehensive income (loss), net of tax			_
Item that will be reclassified subsequently to profit or loss			
Fair value changes on available-for-sale financial assets	4	41,879,669	85,984,683
Item that will not be reclassified subsequently to profit or loss			
Remeasurement of retirement benefit obligation	11	(1,429,002)	(4,958,160)
		40,450,667	81,026,523
Total comprehensive income for the year		89,379,227	31,643,328

(The notes on pages 1 to 48 are integral part of these financial statements)

(Incorporated in the State of Pennsylvania, U.S.A.)
Philippine Branch

Statements of Changes in Head Office Account For the years ended December 31, 2020 and 2019 (As shown in the books maintained in the Philippines) (All amounts in Philippine Peso)

	Statutory	Accumulated other comprehensive		Total
	deposit (Notes 4 and 20)	income (Notes 4 and 11)	Current account	Head Office account
BALANCES AS AT JANUARY 1, 2019	292,241,378	(41,605,300)	1,135,217,234	1,385,853,312
Comprehensive Income		( , , , , , , , , , , , , , , , , , , ,	, , , .	, , , .
Net loss for the year	-	-	(49,383,195)	(49,383,195)
Other comprehensive income for the year	-	81,026,523	-	81,026,523
Total comprehensive income for the year	-	81,026,523	(49,383,195)	31,643,328
Transactions with Owner				
Transfers to statutory deposit account	217,000,000	=	(217,000,000)	=
Share-based compensation (Note 13)	-	=	6,932,220	6,932,220
Total transactions with owner	217,000,000	-	(210,067,780)	6,932,220
BALANCES AS AT DECEMBER 31, 2019	509,241,378	39,421,223	875,766,259	1,424,428,860
Comprehensive Income				
Net income for the year	-	=	48,928,560	48,928,560
Other comprehensive income for the year	-	40,450,667	-	40,450,667
Total comprehensive income for the year	-	40,450,667	48,928,560	89,379,227
Transaction with Owner	•			
Share-based compensation (Note 13)	-	-	6,606,932	6,606,932
BALANCES AS AT DECEMBER 31, 2020	509,241,378	79,871,890	931,301,751	1,520,415,019

(The notes on pages 1 to 48 are integral part of these financial statements)

(Incorporated in the State of Pennsylvania, U.S.A.)
Philippine Branch

# Statements of Cash Flows For the years ended December 31, 2020 and 2019 (As shown in the books maintained in the Philippines) (All amounts in Philippine Peso)

	Notes	2020	2019
CASH FLOWS FROM OPERATING ACTIVITIES			
Income (loss) before income tax		41,301,117	(76,526,425)
Adjustments for:			
Provision for impairment	3,12	16,242,005	34,237,129
Depreciation and amortization	6,8,12	26,698,442	20,240,981
Interest expense	7	1,607,814	2,864,164
Retirement benefit expense	11	4,607,252	3,290,051
Share-based compensation	13	6,606,932	6,932,220
Net unrealized foreign exchange loss	14	24,666,015	20,755,098
Interest income	2,7,14	(74,052,324)	(72,427,389)
Operating income (loss) before changes in operating			
assets and liabilities		47,677,253	(60,634,171)
Change in operating assets and liabilities			
(Increase) decrease in:			
Receivables		145,059,007	24,389,643
Reinsurance recoverable on unpaid losses		(520,054,545)	8,804,586
Deferred reinsurance premiums		2,606,740	(90,511,298)
Other assets		2,403,695	(142,454,820)
Increase (decrease) in:			·
Losses and claims payable		587,233,119	31,586,085
Reserve for unearned premiums		(111,460,541)	245,131,224
Due to ceding companies and reinsurers		(31,088,463)	(86,184,354)
Funds held for reinsurers		2,755,241	12,311,842
Accounts payable and accrued expenses		13,081,669	65,026,571
Deferred commission income		25,150,916	5,146,900
Net cash generated from operations		163,364,091	12,612,208
Benefit payments	11	(40,000)	(120,000)
Contributions to the fund		(6,400,000)	( , ,
Receipts from lease receivable	7	4,934,190	4,934,190
Interest received	2,7,14	2,787,080	3,039,140
Income taxes paid	, ,	(11,496,925)	(17,171,043)
Net cash from operating activities		153,148,436	3,294,495
CASH FLOWS FROM INVESTING ACTIVITIES			
Acquisition of:			
Available-for-sale securities	4	(587,648,840)	(59,417,183)
Property and equipment	6	(4,540,889)	(900,468)
Proceeds from maturities of available-for-sale securities	4	175,000,000	256,344,392
Interest received	•	57,759,763	78,040,403
Net cash (used in) from investing activities		(359,429,966)	274,067,144
CASH FLOWS FROM FINANCING ACTIVITIES		(003,423,300)	274,007,144
Cash payments for the principal portion of lease liabilities	7	(17,216,086)	(15,981,725)
Interest payment for lease liabilities	7	(1,937,502)	(2,259,781)
Net cash used in financing activities	<u> </u>	(19,153,588)	(18,241,506)
		(13,133,300)	(10,241,500)
NET (DECREASE) INCREASE IN CASH AND CASH EQUIVALENTS		(225,435,118)	259,120,133
		(===, :••, : :•)	,,.30
CASH AND CASH EQUIVALENTS			
As at January 1		526,553,349	271,870,005
Impact of foreign exchange rate changes		(4,944,199)	(4,436,789)
As at December 31	2	296,174,032	526,553,349

(Incorporated in the State of Pennsylvania, U.S.A.) Philippine Branch

Notes to Financial Statements As at and for the years ended December 31, 2020 and 2019 (All amounts are in Philippine Peso, unless otherwise stated)

# 1 Corporate information

The Insurance Company of North America (the "Head Office"), a corporation organized under the laws of the Commonwealth of Pennsylvania, United States of America, obtained a license from the Philippine Securities and Exchange Commission ("SEC") on May 20, 1947 to establish a branch in the Philippines (the "Branch") primarily to carry on and engage in the insurance and reinsurance business, other than life, as authorized by the Insurance Commission ("IC").

The ultimate parent of the Head Office is Chubb Limited, a foreign holding company organized and existing under the laws of Zurich, Switzerland and is a listed entity in the New York Stock Exchange (trading under ticker symbol CB). Chubb Limited and its direct and indirect subsidiaries (collectively, the "Chubb Group"), which operates in 54 countries and territories worldwide, are a global insurance and reinsurance organization which provides commercial and personal property and casualty ("P&C") insurance, personal accident and supplemental health insurance ("A&H"), reinsurance, and life insurance to a diverse group of clients.

On July 1, 2015, ACE Limited announced that the Boards of Directors of ACE Limited and Chubb Corporation ("Chubb") had unanimously approved a definitive agreement under which ACE Limited would acquire Chubb. Following approval from the shareholders of both companies and receipt of all required regulatory approvals, ACE Limited completed the acquisition of Chubb on January 14, 2016, and subsequently changed its name to Chubb Limited.

The registered office address and principal place of business of the Branch is at the 24th Floor, Zuellig Building, Makati Avenue corner Paseo de Roxas, Makati City.

As at December 31, 2020 the Branch has 30 employees (2019 - 31).

On March 16, 2020, the Philippine government declared the entire Luzon island under an enhanced community quarantine (ECQ) due to the increasing number of coronavirus disease (COVID-19) cases in the country.

On May 12, 2020, the Philippine government then approved the easing of restrictions in Metro Manila among other cities from ECQ to modified enhanced community quarantine (MECQ) in effect from May 16, 2020 until May 31, 2020. The ECQ and MECQ mandated the closure of non-essential business establishments and strict home quarantine resulting to a slowdown of the economy. In line with the Branch's business continuity plan and to fight the effects of the pandemic, the Branch employed a work from home arrangement to all of its employees until further notice and guests coming to the office are strictly monitored and controlled.

Effective June 1, 2020, Metro Manila shifted from MECQ to general community quarantine (GCQ) allowing the reopening of most businesses, although under reduced operating capacity and still under strict health protocols. Measures are in place to protect the health and safety of the Branch's employees, clients and partners, support business continuity and manage financial risks to a minimum.

Worldwide social and economic activity continued to be impacted by the spread and threat of COVID-19. The Branch has taken actions to mitigate the risk of exposure to our employees, including restricting travel and instituting extensive work from home protocols. Through these measures, the Branch seeks to minimize any disruption to its clients and operations while ensuring the safety of its employees. Though the Branch has been impacted by the economic slowdown resulting from the global pandemic, COVID-19 related losses did not significantly affect the Branch's financial statements for the year ended December 31, 2020.

The accompanying financial statements of the Branch were authorized for issue by the Branch's Executive Audit Committee on April 13, 2021.

# 2 Cash and cash equivalents

The account at December 31 consists of:

	2020	2019
Cash in banks	296,174,032	197,246,635
Time deposits	-	329,306,714
	296,174,032	526,553,349

Cash in banks earn interest at prevailing bank deposit rates.

Time deposits have an average maturity of 90 days and have annual interest rates for the year ended December 31, 2019 ranging from 0.65% to 4.25%. There are no time deposits as of December 31, 2020.

Interest earned on cash and cash equivalents for the year ended December 31, 2020 amounts to P2,787,080 (2019 - P3,039,141).

#### 3 Receivables, net

The account at December 31 consists of:

	Notes	2020	2019
Insurance receivables, net			
Premiums receivable from:			
Agents and brokers		217,389,421	366,946,096
Related companies	16	84,081,094	89,725,931
	5	301,470,516	456,672,027
Allowance for impairment		(65,720,829)	(109,569,732)
		235,749,686	347,102,295
Due from ceding companies and reinsurers			
Related companies	16	34,750,702	70,427,429
Non-related companies		10,874,695	25,432,323
	5	45,625,397	95,859,752
Allowance for impairment		(21,764,724)	(20,348,881)
		23,860,673	75,510,871
Total insurance receivables, net		259,610,359	422,613,166
Accrued interest receivable		31,512,732	18,409,941
Receivables from related parties	16	12,891,877	13,818,114
		304,014,969	454,841,221

Movements in allowance for impairment of insurance receivable for the years ended December 31 follow:

	Note	Premiums receivable	Due from ceding companies and reinsurers	Total
Balance at January 1, 2019		75,332,603	20,348,881	95,681,484
Provision for the year	12	34,237,129	-	34,237,129
Balance at December 31, 2019		109,569,732	20,348,881	129,918,613
Provision for the year, net of reversal	12	14,826,162	1,415,843	16,242,005
Write-off for the year		(58,675,065)	-	(58,675,065)
Balance at December 31, 2020		65,720,829	21,764,724	87,485,553

Receivables, net, as at December 31, 2020 and 2019 are all due within one year, except for the non-current portion of lease receivables included within Receivables from related parties account (Notes 7 and 16).

# 4 Available-for-sale ("AFS") securities

The account at December 31 consists of:

	2020	2019
Government securities		
US dollar-denominated	376,146,445	403,083,141
Peso-denominated	1,524,513,117	1,053,703,433
	1,900,659,562	1,456,786,574
Equity securities	472,752	585,648
	1,901,132,314	1,457,372,222

No allowance for impairment of AFS financial assets has been set-up for 2020 and 2019.

On September 20, 2013, President Benigno S. Aquino III signed Republic Act No. 10607, otherwise known as the "Amended Insurance Code" (the "amended Code") into law. Under Section 209 of the amended Code, to the extent of 25% of the insurance company's minimum net worth, the insurance company should invest in bonds and other debt securities approved by the IC as security for the benefit of the Branch's policyholders and creditors.

As at December 31, 2020, government securities amounting to P509,241,378 (2019 - P 509,241,378) are deposited with the Bureau of Treasury in compliance with this provision of the amended Code.

Investments in government securities carry interest rates for the years ended December 31 as follows:

	2020	2019
Peso-denominated	3.50%-7.38%	3.38%-7.38%
US dollar-denominated	4.00%-9.63%	4.00%-9.88%

For the year ended December 31, 2020, interest income earned on government securities amounts to P70,862,555 (2019 - P68,654,446).

Movements in the account for the years ended December 31 are as follows:

	2020	2019
As at January 1	1,457,372,222	1,551,256,077
Acquisitions	587,648,840	59,417,183
Maturities	(175,000,000)	(256,344,392)
Amortization of premium	(8,441,612)	(4,584,250)
Fair value changes	59,828,099	122,835,261
Foreign exchange adjustments	(20,275,235)	(15,207,657)
As at December 31	1,901,132,314	1,457,372,222

The amortization of premium is included within Finance income, net, in the statement of total comprehensive income.

Movements in the change in fair value reserve for AFS financial assets for the years ended December 31 are as follows:

	Deferred tax		
	Gross	effect	Net
	amounts	(Note 15)	amounts
At January 1, 2019	(70,948,927)	21,284,678	(49,664,249)
Fair value changes during the year	122,835,261	(36,850,578)	85,984,683
At December 31, 2019	51,886,334	(15,565,900)	36,320,434
Fair value changes during the year	59,828,099	(17,948,430)	41,879,669
At December 31, 2020	111,714,433	(33,514,330)	78,200,103

The following presents the breakdown of AFS securities based on maturity profile at December 31:

	2020	2019
Current	379,618,919	174,874,926
Non-current Non-current	1,521,513,395	1,282,497,296
	1,901,132,314	1,457,372,222

# 5 Reinsurance balances

The Branch utilizes reinsurance agreements to minimize its exposure to large losses in all aspects of its insurance business. Reinsurance agreements do not discharge the primary liability of the Branch as direct insurer of the risks reinsured.

The details of reinsurance balances at December 31 are as follows:

	Notes	2020	2019
Insurance balance receivable			
Gross amount	3	347,095,912	552,531,779
Due to ceding companies and reinsurers			
Related companies	16	(414,342,712)	(469,026,983)
Third parties		(93,537,049)	(76,714,087)
		(507,879,761)	(545,741,070)
Funds held for reinsurers	16	(38,353,117)	(35,597,876)
Balance, net of reinsurance		(199,136,966)	(28,807,167)
Losses and claims payable			
Gross amount	9	978,459,751	391,869,838
Reinsurance recoverable on unpaid losses			
Related companies	16	(386,453,260)	(2,461,609)
Third parties		(345,315,888)	(210,197,765)
		(731,769,148)	(212,659,374)
Balance, net of reinsurance		246,690,603	179,210,464
Reserve for unearned premiums	9		
Gross amount		388,576,112	500,036,653
Deferred reinsurance premiums		(244,369,916)	(246,976,656)
Balance, net of reinsurance		144,206,196	253,059,997

Reinsurance balances are all due within one year from reporting date.

# 6 Property and equipment, net

The account at December 31 consists of:

				Furniture,		
		Office space	Computer	fixtures and	Leasehold	
	Note	(Note 7)	equipment	equipment	improvements	Total
Cost						
As at January 1, 2019		36,297,401	18,985,841	13,211,698	17,455,237	85,950,177
Additions			879,968	20,500		900,468
Reclassification		=	(10,253)	10,253	-	-
As at December 31, 2019		36,297,401	19,855,556	13,242,451	17,455,237	86,850,645
Additions			4,540,889	-		4,540,889
As at December 31, 2020		36,297,401	24,396,445	13,242,451	17,455,237	91,391,534
Accumulated depreciation and						
amortization						
As at January 1, 2019		-	14,080,756	11,396,082	17,409,853	42,886,691
Depreciation and amortization	12	13,199,055	1,793,756	891,034	32,100	15,915,945
Reclassification		=	(10,253)	10,253	=	-
As at December 31, 2019		13,199,055	15,864,259	12,297,369	17,441,953	58,802,636
Depreciation and amortization	12	13,199,055	2,717,805	883,323	13,284	16,813,466
As at December 31, 2020		26,398,110	18,582,064	13,180,692	17,455,237	75,616,102
Net book values						
As at December 31, 2019		23,098,346	3,991,297	945,082	13,284	28,048,009
As at December 31, 2020		9,899,291	5,814,381	61,759	-	15,775,431

#### 7 Leases

The Branch leases its office space. Rental contracts are typically made for fixed periods of three (3) years. Accounting policy for leases, including short-term leases and leases of low-value assets, are disclosed in Note 21.18.

Lease terms are negotiated either on an individual basis and contain a wide range of different terms and conditions. The lease agreements do not impose any covenants other than the security interests in the leased assets that are held by the lessor [presented as refundable lease deposits within Other assets (Note 8)]. Leased assets cannot be used as security for borrowing purposes.

The rollforward analysis of the amounts recognized from the adoption of PFRS 16 is shown below:

	Notes	ROU assets	Lease receivable	Lease liabilities
At January 1, 2019		36,297,401	12,363,434	47,542,197
Depreciation expense	6	(13,199,055)	-	-
Interest income on lease receivable	16	<u>-</u>	733,800	-
Interest expense on lease liabilities		_	-	2,864,164
Cashflow for lease payments				
Principal portion of the lease		_	(4,353,775)	(15,981,725)
Interest portion of the lease		-	(580,415)	(2,259,781)
At December 31, 2019		23,098,346	8,163,044	32,164,855
Depreciation expense	6	(13,199,055)	-	-
Interest income on lease receivable	16	<u>-</u>	402,689	-
Interest expense on lease liabilities		_	-	1,607,814
Cashflow for lease payments				
Principal portion of the lease		_	(4,446,353)	(17,216,086)
Interest portion of the lease		-	(487,837)	(1,937,502)
At December 31, 2020		9,899,291	3,631,543	14,619,081

Right-of-use (ROU) assets are presented as part of office space under property and equipment, net (Note 6). Lease liabilities are presented as part of accounts payable and accrued expenses (Note 10).

The Branch subleases a portion of its leased office space to a related party (Note 16). Lease receivable arising from this arrangement is presented as part of receivables from related parties under receivables, net (Notes 3 and 16).

The maturity profile of the lease receivable and lease liabilities is shown below:

	20	20	2019		
	Lease receivable	Lease liabilities	Lease receivable	Lease liabilities	
Current	3,631,543	14,619,081	4,599,738	17,820,469	
Non-current	-	-	3,563,306	14,344,386	
	3,631,543	14,619,081	8,163,044	32,164,855	

Interest income and interest expense on leases are presented as Finance income, net, in the statement of total comprehensive income.

The Branch availed of the exemptions allowed under PFRS 16 for leases of low-value assets and short-term leases (Note 21.18). Amounts recognized in profit or loss under rent and utilities presented as part of general and administrative expense (Note 12) relating to these types of leases are shown below:

	2020	2019
Expense relating to short-term leases	177,558	476,524
Expense relating to leases of low-value assets	101,835	177,169
	279,393	653,693

#### 8 Other assets

The account at December 31 consists of:

	Note	2020	2019
Current			
Creditable withholding tax		28,875,280	19,143,197
Input value-added tax ("VAT")		3,916,668	7,492,861
Prepayments		6,123,290	6,057,977
Others		78,257	810,095
		38,993,495	33,504,130
Non-current			
Deferred service fees		33,604,889	57,459,246
Access fee, net		31,684,205	41,569,181
Refundable service deposits		8,005,000	8,005,000
Refundable lease deposits	7	5,963,117	6,187,914
Receivables from employees		448,026	360,066
Security fund		75,704	75,704
Others		901,825	901,825
		80,682,766	114,558,936
		119,676,261	148,063,066

Prepayments consist of prepaid expenses and income tax recoverable.

Deferred service fee pertains to amounts paid to partner channels for selling the Branch's personal lines and travel insurance products. These are recognized in profit or loss as part of collection fees in general and administrative expenses (Note 12).

Movements in the account for the year ended December 31 follow:

	Note	2020	2019
At January 1		41,569,181	-
Payment of access fee		-	45,894,217
Amortization during the year	12	(9,884,976)	(4,325,036)
At December 31		31,684,205	41,569,181

The amortization is included within depreciation and amortization under general and administrative expenses (Note 12).

Refundable service deposits pertain to the amounts paid by Branch in relation to the Branch's service agreements which will be refunded in full at the end of the service agreement.

The security fund is maintained in compliance with Section 365 and 367 of the amended Code. The amount of such fund is determined and deposited with the Insurance Commission to pay valid claims against insolvent insurance companies.

# 9 Insurance contracts liabilities; Deferred acquisition costs ("DAC"); Deferred commission income

The major classes of general insurance written by the Branch include A&H, fire, engineering, marine and others (casualty insurance and personal lines for mobile phone insurance coverage) (Note 17). Risks under these policies usually cover a 12-month duration.

(a) New valuation standard for insurance liabilities beginning January 1, 2017

On December 28, 2016, the Insurance Commission ("IC"), through its Circular Letter ("CL") No. 2016-67, issued the New Valuation Standard for Insurance Policy Reserve with effect beginning January 1, 2017 and onwards. Among others, the New Valuation Standard for Insurance Policy Reserve provides for:

- (i) the determination of premium liabilities based on the higher of unearned premium reserve ("UPR") and the unexpired risk reserve ("URR"):
- (ii) consideration of claims handling expenses ("CHE");
- (iii) consideration of margin for adverse deviation ("MfAD") to allow for inherent uncertainty of the best estimate of policy reserve; and,
- (iv) certification of an actuary on the calculation of the insurance policy reserve in accordance with the said new valuation standards.

Beginning January 1, 2017, the initial year of implementation of the New Valuation Standard for Insurance Policy Reserve, the IC through its CL 2016-69 issued on December 28, 2016, has relaxed the valuation requirements in determining the Insurance Policy Reserve to consider:

- (i) set up of premium liabilities using UPR alone, instead of the higher of UPR (net of DAC) and URR; and,
- (ii) set up MfAD to zero, instead of company-specific MfAD.

On March 9, 2018, the IC, through its CL No. 2018-18, issued the New Valuation Standards for Non-life Insurance Policy Reserves and replaced CL No. 2016-67. Beginning January 1, 2018, among others, the new valuation standard provides for the determination of premium liabilities on an aggregate basis. A computation should be performed to determine whether an additional reserve is required to be booked on top of the UPR. Therefore, premium liabilities should be valued equal to the UPR plus the sum of the higher amount between the (1) URR and UPR, net of related DAC component, and (2) zero. UPR shall be calculated for all classes of business, on a gross of reinsurance basis while URR shall be calculated as the best estimate of future claims and expenses for all classes of business and with MfAD.

On the same date, IC issued its CL No. 2018-19 which amends certain provisions of CL No. 2016-69 as it relates to the calculation of MfAD. IC mandates that MfAD should be company-specific and allows insurance entities to set MfAD at 0% for 2017, 50% for 2018 and 100% for 2019 onwards.

#### (b) Losses and claims payable

Claims provisions (comprising provisions for outstanding claims reported by policyholders and incurred but not reported ("IBNR") claims) are established to cover the ultimate cost of settling the liabilities in respect of claims that have occurred and are estimated based on known facts at the reporting date.

The provisions are refined quarterly as part of a regular ongoing process as claims experience develops, certain claims are settled and further claims are reported. Outstanding claims provisions are not discounted for the time value of money.

The measurement process primarily includes projection of future claims costs through a combination of actuarial and statistical projection techniques. In certain cases, where there is a lack of reliable historical data on which to estimate claims development, relevant benchmarks of similar business are used in developing claims estimates. Claims provisions are separately analysed by class of business. In addition, larger claims are usually either separately assessed by loss adjusters or separately projected by the actuaries.

The claims projection assumptions are generally intended to provide a best estimate of the most likely or expected outcome. The Branch applied the Expected Loss Ratio ("ELR"), Incurred Claims Development ("ICD") and Bornhuetter Ferguson Method ("BF") in calculating the IBNR claims reserves as at December 31, 2020 and 2019, which are allowed methodologies allowed by the IC for projecting IBNR claims reserves.

The components of the Branch's losses and claims liabilities as at December 31 are presented below:

			Reinsurer's	
	Note	Gross	share	Net
As at December 31, 2020				
Provision for outstanding claims		449,462,578	(387,694,056)	61,768,521
Provision for IBNR losses				
IBNR best estimate		356,282,552	(248,761,533)	107,521,019
CHE		51,717,753	-	51,717,753
MfAD		120,996,868	(95,313,558)	25,683,310
		528,997,174	(344,075,091)	184,922,082
	5	978,459,751	(731,769,147)	246,690,604
As at December 31, 2019				
Provision for outstanding claims		48,631,497	(4,603,224)	44,028,273
Provision for IBNR losses				
IBNR best estimate		255,097,562	(177,236,119)	77,861,443
CHE		39,092,804	· -	39,092,804
MfAD		49,047,975	(30,820,031)	18,227,944
		343,238,341	(208,056,150)	135,182,191
	5	391,869,838	(212,659,374)	179,210,464

The Branch adopted certain provisions of the New Valuation Standard for Insurance Policy Reserve as its accounting policy for reserving, particularly the incorporation of MfAD and CHE in determining its IBNR claims obligation. The Branch has engaged its Regional Actuary in determining its insurance policy reserve, which considered actual historical claims data for the last 10 years, CHE of 1% to 33% (2019 - 1% to 33%) and MfAD of 100% (2019 - 100%) in determining its claims obligation as at December 31, 2020 and 2019.

# (c) Claims development table

The principal assumption underlying the estimates is the Branch's past claims development experience. Loss development factors are established by analyzing at least ten years of claims data and deriving the claims development trend by class of business.

The tables below show the cumulative incurred claims, including IBNR claims, before and after reinsurance, for each successive accident year at each year-end date, together with cumulative claims at the current year-end date. All amounts are in thousands of Philippine Peso.

	As at December 31					
Accident year	2016	2017	2018	2019	2020	
2016	117,618	62,561	45,281	(100)	1,352	
2017	-	285,064	88,021	1,526	4,739	
2018	-	-	449,597	83,501	6,102	
2019	-	-	-	529,270	175,192	
2020	-	-	-	-	1,505,604	
Current estimate of claims	117,618	347,624	582,899	614,198	1,692,988	
Payments during the year	(121,113)	(146,414)	(235, 326)	(233,389)	(719,327)	
	(3,494)	201,210	347,573	380,809	973,751	
Liability in respect of 2015 and prior year claims	264,805	57,868	16,576	11,061	4,709	
Total liability included in the statement of						
financial position, gross of reinsurance	261,311	259,078	364,149	391,870	978,460	

	_	As	at December 31	_	
Accident year	2016	2017	2018	2019	2020
2016	107,112	48,562	(938)	(91)	1,312
2017	-	208,930	41,593	479	4,682
2018	-	-	255,220	6,834	4,157
2019	-	-	-	315,135	10,692
2020	-	-	-	-	396,082
Current estimate of claims	107,112	257,492	295,875	322,357	416,925
Payments during the year	(83,604)	(123,228)	(163,003)	(148,289)	(173,869)
	23,508	134,264	132,872	174,068	243,056
Liability in respect of 2015 and prior year claims	36,885	16,164	6,184	5,144	3,635
Total liability included in the statement of					
financial position, net of reinsurance	60,393	150,428	139,056	179,212	246,691

# (d) Reserve for unearned premiums (Note 5)

The determination of the Branch's reserve for unearned premium balance as at December 31 following the requirement of CL No. 2018-18 is shown below:

		2020			2019	
	Gross	Reinsurer's		Gross	Reinsurer's	
	(Note 5)	share	Net	(Note 5)	share	Net
UPR	388,576,112	244,369,916	144,206,196	500,036,653	246,976,656	253,059,997
Add: The higher of (a) or (b),						
(a)(1) URR (with MfAD), less	319,877,712	198,688,895	121,188,816	248,094,555	169,032,135	79,062,420
(2) UPR, net of DAC	(367,087,091)	(219,391,426)	(147,695,665)	(457,280,044)	(225,881,494)	(231,398,550)
	(47,209,379)	(20,702,531)	(26,506,849)	(209, 185, 489)	(56,849,359)	(152,336,130)
(b) Zero	-	-	-	-	-	-
	388,576,112	244,369,916	144,206,196	500,036,653	246,976,656	253,059,997

# (e) Maturity profile of insurance contract liabilities

The following presents the breakdown of insurance contract liabilities, net of reinsurance, as at December 31:

	2020	2019
	2020	2019
Current		
Losses and claims payable	246,690,604	179,210,464
Reserve for unearned premiums	144,206,196	248,087,043
	390,896,800	427,297,507
Non-current		
Reserve for unearned premiums	-	4,972,954
	390,896,800	432,270,461

# (f) Acquisition costs relating to written policies

The movement analysis of DAC as it relates to direct and ceded policies written for the years ended December 31 follows:

	2020	2019
At January 1	42,756,609	27,253,456
Acquisition costs deferred during the year	133,810,140	275,746,338
Amortization charge during the year (Commission expenses)	(155,077,728)	(260, 243, 185)
At December 31	21,489,021	42,756,609

# (g) Deferred commission income

The movement analysis of deferred commission income as it relates to assumed policies for the years ended December 31 follows:

	2020	2019
At January 1	21,095,162	445,109
Deferred during the year	63,440,185	66,824,554
Earned during the year (Commission income)	(59,556,857)	(46,174,501)
At December 31	24,978,490	21,095,162

#### 10 Accounts payable and accrued expenses

The account at December 31 consists of:

	Notes	2020	2019
Accounts payable			
Third parties		104,713,437	95,229,254
Related parties	16	18,328,543	2,962,679
Lease liabilities	7	14,619,081	32,164,855
Accrued expenses			
Third parties		34,229,259	40,231,814
Related parties	16	29,444,156	30,681,178
Payables to government agencies			
Output VAT		27,245,749	36,577,245
Income tax payable			6,091,722
Premium tax		2,377,486	2,491,513
Payroll-related statutory deductions		144,738	37,497
Other taxes		16,436,952	14,324,071
		247,539,401	260,791,828

Accounts payable to third parties pertain to amounts due for payment of service fees, salaries, commissions and utilities.

Accounts payable to related parties mostly pertain to billings received from Chubb Asia Pacific Private Ltd. ("CAPP"), Chubb Services Crawley and Chubb INA International Holdings for certain costs allocated to the Branch (Note 16).

Accrued expenses pertaining to third parties include accruals for marketing fee to be incurred amounting to P4,676,509 (2019 - P8,451,652) and accruals for the Branch's Annual Incentive Plan ("AIP/CIP") bonus payable to employees amounting to P10,085,403 (2019 - P8,685,605). The remaining portion represent accruals for unbilled professional fees, utilities, janitorial and security services, and investment management fees.

Accrued expenses pertaining to related parties include accruals relating to the IT-related charges not yet billed by Regional Office CAPP amounting to 5,319,315 (2019 - P3,653,948) and cover direct charges amounting to P23,761,744 (2019 - P22,624,685).

Accounts payable and accrued expenses as at December 31, 2020 and 2019 are all due within one year, except for the non-current portion of lease liabilities (Note 7).

# 11 Retirement benefit plan

The Branch has a defined benefit plan covering all regular full-time employees. Under the plan, the normal retirement age is 60; however, an employee may elect to avail of the early retirement at age 50 or at least 20 years of credited service. Normal retirement benefit consists of a lump sum benefit equivalent to 155% of the basic salary of the employee at the time of his retirement for each year of service. For early retirement, the benefit is equivalent to 105% of the employee's monthly basic salary for a minimum of 20 years of service with the rate factor progressing to a maximum of 155% of monthly basic salary for service years of 30 or more. Death or disability benefit, on the other hand, is equivalent to 100% of an employee's monthly salary for every year of credited service.

The most recent actuarial valuation of the Branch's retirement plan was performed by an independent actuary as at December 31, 2020 using the projected unit credit method.

The amounts recognized in the statement of financial position at December 31 are determined as follows:

	2020	2019
Present value of defined benefit obligation	42,320,733	35,100,030
Less: Fair value of plan assets	(35,854,304)	(28,842,283)
Retirement benefit obligation	6,466,429	6,257,747

(a) Reconciliation of the movements of the retirement liability (asset) to the amounts recognized in the statement of financial position

	Present value of		
	defined benefit	Fair value of	
	obligation	plan assets	Net amounts
At January 1, 2019	22,567,929	(26,563,319)	(3,995,390)
Expense recognized in profit or loss			
Current service cost	3,589,705	-	3,589,705
Interest cost (income)	1,692,595	(1,992,249)	(299,654)
	5,282,300	(1,992,249)	3,290,051
Remeasurement (gain) loss recognized in other			
comprehensive income ("OCI")			
Return on plan assets	-	(286,715)	(286,715)
Changes in actuarial assumptions	6,265,005	· -	6,265,005
Experience adjustments	1,104,796	=	1,104,796
	7,369,801	(286,715)	7,083,086
Other movements			
Benefit payments	(120,000)	=	(120,000)
At December 31, 2019	35,100,030	(28,842,283)	6,257,747
Expense recognized in profit or loss			_
Current service cost	4,501,682	=	4,501,682
Interest cost (income)	1,576,526	(1,470,956)	105,570
	6,078,208	(1,470,956)	4,607,252
Remeasurement (gain) loss recognized in OCI			
Return on plan assets	-	(87,497)	(87,497)
Changes in actuarial assumptions	5,164,360	· -	5,164,360
Experience adjustments	(3,035,433)	=	(3,035,433)
	2,128,927	(87,497)	2,041,430
Other movement			
Contributions to the plan assets	-	(6,400,000)	(6,400,000)
Benefit payments	(986,432)	946,432	(40,000)
	(986,432)	(5,453,568)	(6,440,000)
At December 31, 2020	42,320,733	(35,854,304)	6,466,429

Retirement benefit expense is presented as part of staff costs under general and administrative expenses (Note 12) for the years ended December 31, 2020 and 2019.

The expected maturity analysis of undiscounted retirement benefits at December 31 follows:

	Between 1 to 5 vears	Between 6 to 10 vears	Between 11 to 15 vears	More than 15 vears	Total
2020	14,772,102	33,026,558	37,219,304	86,352,282	171,370,246
2019	21,059,541	32,616,795	25,325,105	87,386,821	166,388,262

The weighted average duration of the retirement plan as at December 31, 2020 is 10 years (2019 - 10 years).

# (b) Information about the plan assets

The plan assets are being administered by a trustee bank which is authorized to invest the fund as it deems proper and covered by local regulations and practices in the Philippines. The composition of plan assets at fair value at December 31 are as follows:

	2020		2019	
	Amount	%	Amount	%
Investment in unit investment trust funds	35,868,791	99.83	28,871,782	100.10
Cash	201	-	5,190	0.02
Others	(14,688)	(0.17)	(34,689)	(0.12)
	35,854,304	100.00	28,842,283	100.00

The fair value of the plan assets approximates their carrying value as at December 31, 2020 and 2019. There are no plan assets invested in debt or equity securities of the Branch, its Head Office, or its related entities.

The Branch has no other transactions with the plan other than contributions and benefit payments. The retirement plan has no specific matching strategy between the plan assets and the plan liabilities.

#### (c) Remeasurements recognized in OCI

The movements in the Branch's accumulated OCI account for the years ended December 31 follow:

		Deferred tax		
	Gross	effect	Net	
	amounts	(Note 15)	amounts	
At January 1, 2019	11,512,784	(3,453,835)	8,058,949	
Remeasurements for the year	(7,083,086)	2,124,926	(4,958,160)	
At December 31, 2019	4,429,698	(1,328,909)	3,100,789	
Remeasurements for the year	(2,041,431)	612,429	(1,429,002)	
At December 31, 2020	2,388,267	(716,480)	1,671,787	

# (d) Actuarial assumptions

The principal actuarial assumptions used as at December 31 are as follows:

	2020	2019
Discount rate	3.7%	5.1%
Salary growth rate	6.0%	6.0%

# (i) Discount rate

As there is no deep market in high-quality corporate bonds in the Philippines, the discount rate is determined by reference to market yields at the reporting date based on government bonds with currency and term similar to the estimated term of the retirement benefit obligations. For government securities, the yields are computed and published by the Philippine Dealing and Exchange Corporation ("PDEx"), a recognized calculation agent by the Bankers Association of the Philippines and the Bangko Sentral ng Pilipinas. The coupon-bearing instruments from PDEx are converted to zero-coupon rates by adjusting the duration of the instruments.

# (ii) Future salary increases

This is the expected long-term average rate of salary increase taking into account inflation, seniority, promotion and other market factors. Salary increases comprise of the general inflationary increases plus a further increase for individual productivity, merit and promotion. The future salary increase rates are set by reference over the period over which benefits are expected to be paid.

# (iii) Demographic assumptions

Assumptions regarding mortality experience are set based on published statistics and experience in the Philippines.

The sensitivity of the defined benefit obligation to changes in the weighted principal assumptions at December 31 is shown below:

	Impact on defined benefit obligation		
	Change in assumption	Increase in assumption	Decrease in assumption
At December 31, 2020	•		•
Discount rate	+/- 1%	2,673,159	10,863,351
Salary growth rate	+/- 1%	10,466,405	2,926,938
At December 31, 2019			
Discount rate	+/- 1%	3,401,845	9,539,718
Salary growth rate	+/- 1%	9,261,041	3,584,158

The sensitivity analyses are based on a change in an assumption while holding all other assumptions constant. In practice, this is unlikely to occur, and changes in some of the assumptions may be correlated. When calculating the sensitivity of the defined benefit obligation to significant actuarial assumptions, the same method (present value of the defined benefit obligation calculated with the projected unit credit method at the end of the reporting period) has been applied as when calculating the retirement liability recognized within the statement of financial position.

The methods and types of assumptions used in preparing the sensitivity analysis did not change significantly compared to the previous period.

# 12 General and administrative expenses

The account for the years ended December 31 consists of:

	Notes	2020	2019
Collection fees	·	255,795,699	190,831,753
Staff costs			
Salaries and wages		62,199,072	60,275,435
Employees welfare		27,528,617	30,797,980
Bonuses		23,928,636	24,704,777
Share-based compensation	13	6,606,932	6,932,220
Retirement benefit expense	11	4,607,252	3,290,051
		124,870,509	126,000,463
Regional office allocated expenses	16	113,367,049	78,647,913
Professional and other fees		78,207,517	94,842,236
Depreciation and amortization	6,8	26,698,442	20,240,981
Information technology		25,786,384	23,666,300
Provision of impairment	3	16,242,005	34,237,129
Rent and utilities	7	5,856,208	7,161,432
Taxes and licenses		4,708,770	4,044,596
Telephone, communications expense		3,831,003	2,927,207
Repairs and maintenance		1,357,756	1,648,674
Travel		1,298,607	3,390,880
Entertainment, amusement and recreation		1,007,469	5,031,316
Stationery and office supplies		876,260	1,028,456
Postage and courier		396,938	311,165
Marketing and solicitation		299,160	1,940,811
Others		1,883,138	5,663,957
		662,482,914	601,615,269

Collection fees pertain to the payment of services rendered in line with the collection of the premiums receivables.

#### 13 Share-based remuneration

Chubb has a restricted share grant plan and a restricted share option plan provided to its employees.

# (a) Restricted share grant plan

Under Chubb's long-term incentive plan, 550 (2019 - 589) restricted ordinary shares were awarded for the year ended December 31, 2020 to eligible employees of the Branch. These shares vest at various dates over a four-year period from the grant dates and any unvested shares are cancelled on termination of the employment of the eligible employees. This plan is a group scheme with expenses incurred under the scheme charged out by Chubb to the Branch on an annual basis

The annual expense is based on an amortized calculation that is reflective of the current year's expense portion of all restricted share grants issued in the current and prior years, and is consistent with the treatment required by Philippine Financial Reporting Standard ("PFRS") 2, Share-based payment. The amortized calculation incorporates the fair market value of Chubb's common shares in determining the expense amount. Expected future dividend payments in relation to the restrictive stock grants issued are made directly by Chubb to the eligible employees.

# (b) Restricted share option plan

Under Chubb's long-term incentive plan, restrictive share options were granted to eligible employees of the Branch. The exercisable price of these options is the fair market value at issue date. These options vest at various dates over a three-year period from the grant date and any unvested options are cancelled on termination of employment. This plan is a group scheme with expenses incurred under the scheme charged out by Chubb to the Branch on an annual basis. Any option not exercised or cancelled pursuant to the terms of plan will be forfeited by the tenth anniversary from the date of grant.

Movements in the number of share options outstanding and their related weighted average exercise prices for the years ended December 31 are as follows:

	2020	2020		
	Average		Average	
	exercise price	Number of	exercise price	Number of
	per share	options	per share	options
At January 1	US\$ 101.23	9,986	US\$ 108.25	9,406
Granted	150.11	733	133.90	785
Cancelled/forfeited	-	-	139.01	(20)
Exercised	53.92	(825)	123.20	(185)
At December 31	US\$ 108.80	9,894	US\$ 101.23	9,986
Exercisable	US\$ 102.47	8,360	US\$ 133.88	8,289

The share option fair value was estimated on the grant date using the Black-Scholes option-pricing model that uses the weighted-average assumptions noted below:

	2020	2019
Volatility	18.0%	16.0%
Dividend yield	2.1%	2.2%
Expected option life	6.3 years	5.7 years
Annual risk-free interest rate	1.2%	2.6%

The risk-free interest rate is based on the U.S. Treasury yield curve in effect at the time of grant. The expected life (estimated period of time from grant to exercise date) was estimated using the historical exercise behavior of employees. Expected volatility was calculated as a blend of (a) historical volatility based on daily closing prices over a period equal to the expected life assumption, (b) long-term historical volatility based on daily closing prices over the period from Chubb's initial public trading date through the most recent quarter, and (c) implied volatility derived from Chubb's publicly traded options.

# (c) Share-based reserves; Share-based expense

The movement in the share-based reserves (included within Current account) for the years ended December 31 is shown below:

	Note	2020	2019
At January 1		42,335,019	35,402,799
Share-based expense charged to profit or loss			
Restricted share grant plan		4,998,930	5,199,167
Restricted share option plan		1,608,002	1,733,053
	12	6,606,932	6,932,220
At December 31		48,941,951	42,335,019

# 14 Other income (loss), net

The account at December 31 consists of:

	2020	2019
Net realized foreign exchange loss	(3,678,970)	(13,571,971)
Net unrealized foreign exchange loss	(24,666,015)	(20,755,098)
Others	35,313,339	1,121,286
	6,968,354	(33,205,783)

The movement in Others during the year mainly pertains to the clean-up of various expense accruals and marketing fees that did not materialize from prior year.

# 15 Taxation

Income tax (benefit) expense for the years ended December 31 consists of:

	2020	2019
Current	9,349,604	6,091,722
Deferred	(27,054,462)	(43,921,367)
Final	10,077,415	10,686,415
	(7,627,443)	(27,143,230)

In compliance with the Tax Reform Act of 1997, the Branch shall pay the minimum corporate income tax ("MCIT") or the regular corporate income tax ("RCIT"), whichever is greater. Any excess of the MCIT over the RCIT shall be carried forward annually and credited against the normal income tax for the next three succeeding taxable years. For the years ended December 31, 2020 and 2019, the Branch's current income tax expense is based on the MCIT and RCIT, respectively.

The Branch's deferred income tax ("DIT") assets (liabilities) consist of the following:

	2020	2019
Provision for IBNR	55,476,625	40,554,657
Allowance for impairment	43,848,185	38,975,584
Share-based compensation	14,780,107	12,700,506
Provision for employee benefit	2,755,309	2,605,682
Retirement benefit obligation	1,939,929	1,877,324
Excess contribution over current service cost	472,327	627,412
Unrealized foreign currency exchange gain	(7,491,163)	(13,226,737)
Fair value reserve on AFS securities	(33,514,330)	(15,565,900)
DIT assets, net	78,266,989	68,548,528

The movements in the net DIT asset balance for the years ended December 31 follow:

	Notes	2020	2019
At January 1		68,548,528	59,352,813
Credited to profit or loss		27,054,462	43,921,367
Charged to OCI	4,11	(17,336,001)	(34,725,652)
At December 31		78,266,989	68,548,528

Realization of future tax benefits related to the DIT assets is dependent on many factors, including the Branch's ability to generate taxable income in the future. Management believes that the Branch will continue to generate future taxable income against which the above temporary differences can be applied.

The Branch's management believes that the related tax benefits will be recovered (settled) within the following timeframe:

	2020	2019
Within 12 months	4,170,065	5,914,336
After 12 months	74,096,924	62,634,192
	78,266,989	68,548,528

DIT assets were not recognized on the Branch's net operating loss carryover ("NOLCO") and MCIT as it is not expected that sufficient future taxable profits will be available against which these items can be utilized prior to their expiration. As at December 31, 2020 and 2019, unexpired NOLCO and MCIT recognized in 2019 amounts to P1,812,436 and P6,091,722, respectively, which will expire in 2022.

The reconciliation between the income tax at the statutory income tax rate and the actual income tax benefit for the years ended December 31 follows:

	2020		2019	
<del>-</del>	Amount	%	Amount	%
Statutory tax calculated at 30% tax rate	12,390,335	(30.00)	(22,957,928)	30.00
Effect of items not subject to statutory income tax rate:		` ,	,	
NOLCO	-	-	(543,731)	0.71
MCIT	-	-	6,091,722	(7.96)
Income subject to final tax	(9,603,132)	23.25	(9,918,340)	12.96
Non-deductible expenses	(10,414,646)	25.22	185,047	(0.24)
Income tax (benefit) expense	(7,627,443)	18.47	(27,143,230)	35.47

# 16 Related party transactions

The table below summarizes the Branch's significant transactions and balances with its Head Office and its related entities as at and for the years ended December 31:

		20	20	2019	
		Transactions in	Outstanding	Transactions in	Outstanding
	Notes	profit or loss	balances	profit or loss	balances
Assets					
Entities under common control					
Premiums receivables (a)	3	121,769,116	84,081,094	116,913,954	89,725,931
Other related party receivables					
Costs reimbursement (c)		-	9,260,335	-	5,655,070
Sublease agreement (d)	7	402,689	3,631,543	733,800	8,163,044
	3	402,689	12,891,877	733,800	13,818,114
Head Office					
Due from ceding companies and reinsurers (a)	3		34,750,702		70,427,429
Commission income		49,652,937		51,286,007	
Losses and claims, net		157,876,712		149,908,499	
Reinsurance recoverable on unpaid losses (a)					
Losses and claims, net	5	385,543,060	386,453,260	72,852,269	2,461,609
Liabilities					
Entities under common control					
Due to ceding companies and reinsurers (a)	5		414,342,712		469,026,983
Reinsurance premium ceded		621,474,061		683,633,700	
Losses and claims, net		-		12,432,874	
Commission expense		-		879,086	
Funds held for reinsurer (a)	5		38,353,117	-	35,597,876

·		202	20	201	19
		Transactions in	Outstanding	Transactions in	Outstanding
	Notes	profit or loss	balances	profit or loss	balances
Accounts payable and accrued expenses (b)	10		47,772,699		33,643,857
Regional office allocated expenses		113,367,049		78,647,913	
Professional and other service fees		77,033,542		86,079,697	
Information technology		24,979,148		23,156,300	
Staff costs		7,251,575		7,908,712	
Repairs and maintenance		132,943		121,463	
Postage and courier		22,242		7,035	
Travel		-		41,048	
Telephone and communication expenses		-		240	
Other expenses		1,493,448		1,276,401	
Transactions with key management personnel					
Salaries, wages and other benefits, including					
share-based compensation		55,861,785	-	52,155,245	-
Retirement benefits		1,598,096	_	1,389,978	-
		57,459,881	-	53,545,223	-

Key management personnel of the Branch include all officers with the rank of Vice President and up.

The balances presented are unguaranteed and unsecured, non-interest bearing and are collectible/payable on demand or within 120 days from report date. The amounts will be settled gross in cash. There are no guarantees provided or collaterals held arising from transactions with related parties. No provision for impairment has been made for amounts owed by related parties since collection is deemed to be reasonably certain.

In the normal course of operations, the Branch has transactions with related parties as follows:

# (a) Underwriting

The Branch assumes risks ceded out by its related parties. Premiums received from these transactions are included as part of Premium revenue in the statement of total comprehensive income. Commissions incurred for these assumed transactions are included as part of commissions expense under underwriting expenses. Outstanding receivables from these transactions are included as part of Premium receivables.

The Branch also cedes out a portion of the risk it takes to related parties. Premiums paid to reinsurer related parties are booked as reinsurance premiums ceded in the statement of total comprehensive income and the related payables are included as part of due to ceding companies and reinsurers. Commissions earned out of these reinsurance transactions are included as part of commission income.

Reimbursements of paid and unpaid losses by the Branch from related party reinsurers are included as part of due from ceding companies and reinsurers and reinsurance recoverable on unpaid losses, respectively. Losses recognized out of its assumed policies are included as part of losses and claims, net, under other underwriting expenses.

#### (b) Allocated expenses

These pertain to allocations of common costs such as outsourcing services, management fees and IT charges. These expenses are booked as part of Regional Office allocated expenses and other related expense accounts in profit or loss. Expenses for reimbursement by related parties are included as part of other related party receivables under the Receivables, net, line item.

# (c) Costs reimbursement

These pertain to allocations of claims related costs for the year ended December 31, 2020 amounting to P9,260,335 (2019 - 5,655,070). Expenses for reimbursement by related parties are included as part of other related party receivables under the Receivables, net, line item.

# (d) Sublease agreement (Note 7)

The Branch has existing sublease arrangement with its related party. Under the memorandum of sublease agreement, the parties agreed to share the Branch's leased office space during the leased period.

#### 17 Additional information on the results of operation by line of business

# (a) Summary of premiums earned

	2020			2019		
	A&H	P&C and Others	Total	A&H	P&C and Others	Total
Premiums, net of returns	474,596,827	986,758,000	1,461,354,827	733,584,180	1,066,434,970	1,800,019,150
Reinsurance premiums ceded	(148,917,319)	(527,529,865)	(676,447,184)	(124,671,675)	(618, 196, 127)	(742,867,802)
Premiums retained, net	325,679,508	459,228,135	784,907,643	608,912,505	448,238,843	1,057,151,348
Decrease (increase) in reserve						
for unearned premiums, net	75,418,206	33,435,595	108,853,801	(43,193,833)	(111,426,093)	(154,619,926)
Premiums earned, net	401,097,714	492,663,730	893,761,444	565,718,672	336,812,750	902,531,422

P&C includes fire, marine and engineering lines. Others include casualty and personal lines, specifically mobile phone insurance coverage.

# (b) Summary of losses and claims

		2020		2019		
	A&H	P&C and Others	Total	A&H	P&C and Others	Total
Gross	84,081,434	585,415,721	669,497,155	73,032,646	160,375,574	233,408,220
Reinsurance	(31,684,994)	(513,682,646)	(545,367,641)	(22,190,312)	(62,909,137)	(85,099,449)
Net	52,396,440	71,733,074	124,129,514	50,842,334	97,466,437	148,308,771
IBNR	(20,705,443)	50,365,019	29,659,576	20,100,064	20,014,838	40,114,902
CHE	(6,235,242)	18,860,192	12,624,950	714,591	6,248,299	6,962,890
MfAD	(825,879)	8,281,245	7,455,366	184,934	4,159,840	4,344,774
Losses and claims, net	24,629,876	149,239,530	173,869,406	71,841,923	127,889,414	199,731,337

#### 18 Subsequent event

Corporate Recovery and Tax Incentives for Enterprises Act (CREATE)

On March 26, 2021, Republic Act (RA) No.11534, otherwise known as CREATE, was signed into law. Among the salient provisions of CREATE include changes to the Corporate Income Tax (CIT) as follows:

- 1) CIT rate shall be reduced to 25% beginning July 1, 2020 for domestic corporations and resident foreign corporations (RFCs) while January 1, 2021 for non-resident foreign corporations.
- Domestic corporations with net taxable income not exceeding P5 million and with total assets not exceeding P100 million, excluding land on which the particular business entity's office, plant and equipment are situated, are subject to 20% income tax.
- 3) Beginning July 1, 2020 until June 30, 2023, temporary reduction of the minimum corporate income tax rate to 1% for domestic corporations and RFCs.
- 4) Repeal of the optional CIT of 15% of gross income for domestic corporations and RFCs.

As at December 31, 2020, the CREATE bill is still pending ratification by both the Philippine Congress and Senate, and consequently pending approval of the President of the Republic of the Philippines. As such, the Company has assessed that the proposed tax law is not enacted or substantively enacted as at December 31, 2020. Therefore, for financial reporting purposes, the enactment of CREATE after the reporting date is deemed a non-adjusting subsequent event.

Had the new CIT rates been applied on the December 31, 2020 financial statements of the Company, the financial impacts would have been as follows:

Increase (decrease) in	Amount
Other assets	779,134
Deferred tax assets, net	(1,619,744)
Total assets	(840,610)
Accumulated other comprehensive income	2,889,334
Current account	(3,729,944)
Total head office account	(840,610)
Current income tax expense	(779,134)
Deferred income tax expense	4,509,078
Net income	(3,729,944)

# 19 Critical accounting estimates, assumptions and judgments in applying accounting policies

The Branch makes estimates, assumptions and judgments concerning the future. The resulting accounting estimates will, by definition, seldom equal the related actual results. Estimates, assumptions and judgments are continually evaluated and are based on historical experience and other factors, including expectations of future events that are believed to be reasonable under the circumstances. The estimates, assumptions and judgments that have a significant risk of causing a material adjustment to the carrying amounts of assets and liabilities within the next financial year are discussed below.

#### 19.1 Critical accounting estimates and assumptions

(a) Liability arising from claims and losses under insurance contracts (Note 9)

The estimation of the ultimate liability arising from claims made under insurance contracts is the Branch's most critical accounting estimate. There are several sources of uncertainty that need to be considered in the estimate of the liability that the Branch will ultimately pay for such claims. Provision is made at the reporting date for the estimated cost of claims incurred but not settled at the reporting date. The liability for outstanding claims includes the cost of claims reported but yet to be paid, IBNR and CHE, as well as MfAD to address uncertainty in the estimate of claims.

The Branch bases its estimates on reports provided by accredited loss adjusters. As part of the process to ensure the adequacy of such estimates, the Branch scrutinizes the details of each and every loss.

The process of establishing liability estimates is subject to considerable variability as it requires the use of informed estimates and judgments. These estimates and judgments are based on numerous factors and may be revised as additional experience becomes available or as regulations change. The Branch takes all reasonable steps to ensure that it has appropriate information regarding its claims exposures. However, given the uncertainty in establishing claims provisions, it is likely that the final outcome will prove to be different from the original liability established.

The estimation of IBNR is generally subject to a greater degree of uncertainty than the estimation of the cost of settling claims already notified to the Branch, where more information about the claim event is available. Classes of business which have a longer reporting tail and where the IBNR proportion of the total reserve is therefore high will typically display greater variations between initial estimates and final outcomes because of the greater degree of difficulty in estimating these liabilities.

For short-tailed classes, claims are typically reported soon after the claim event, and tend to display less variation. In calculating the required levels of provisions, the Branch uses a variety of estimation techniques, generally based upon statistical analyses of historical experience, which assumes that the development pattern of the current claims will be consistent with past experience.

In arriving at booked claims provisions, management also makes allowance for changes or uncertainties which may create distortions in the underlying statistics, or which might cause the cost of unsettled claims to increase or reduce when compared with the cost of previously settled claims including, but not limited to:

- changes in patterns of claim incidence, reporting, processing, finalization and payment;
- changes in the legal environment;
- the impact of inflation (both economic/wage and superimposed);
- · changes in the mix of business;
- the impact of large losses;
- movements in industry benchmarks;
- · medical and technological developments; and
- changes in policyholder behavior.

The methods used to analyze past claim experience and to project future claim experience are largely determined by the available data and the nature of the portfolio. The projections given by the different methodologies assist in setting the range of possible outcomes. The most appropriate estimation technique is selected taking into account the characteristics of the business class and the extent of the development of each accident year.

Large claims impacting each relevant business class are generally assessed separately, being measured on a case by case basis or projected separately in order to allow for the possible distortive effect of the development and incidence of these large claims.

Outstanding claims are calculated gross of reinsurance. A separate estimate is made of the amounts recoverable from reinsurers and third parties under insurance contracts based on the gross outstanding claims provision. Future cash flows are not discounted for time value of money.

# Sensitivities

The general insurance claims provision is sensitive to the Branch's past claims development experiences. The sensitivity of certain variables like legislative change, uncertainty in the estimation process, etc., is not possible to quantify. Furthermore, because of delays that arise between occurrence of a claim and its subsequent notification and eventual settlement, the outstanding claims provisions are not known with certainty at the reporting date.

Consequently, the ultimate liabilities will vary as a result of subsequent developments. Differences resulting from reassessments of the ultimate liabilities are recognized in subsequent financial statements.

The Branch's estimation of ultimate claim liabilities may be affected largely by the shift in the development trends of losses. However, the Branch believes that using statistical data over 10 years minimizes the margin of error in its estimates.

The analysis below is performed for a reasonable possible movement in key assumption with all other assumptions held constant, on income and equity. The correlation of assumptions will have a significant effect in determining the ultimate claims liabilities but to demonstrate the impact due to changes in assumptions, assumption changes had to be done on an individual basis. It should also be stressed that these assumptions are non-linear and larger or smaller impacts cannot easily be gleaned from these results.

The key assumption considered in the sensitivity analysis is the A Priori Loss Ratio ("APLR"). The APLR is an estimate of the expected loss ratio with respect to the accident year. A change in the APLR affects the claim liabilities and the reported profit or loss.

To show the sensitivity of this assumption, the impact of changing APLR by 10% multiplicatively as at December 31 is shown in the table below. Amounts disclosed below are in thousands of Philippine Peso.

	2020		2019	
	+10%	-10%	+10%	-10%
Gross liabilities	29,820	(29,820)	40,406	(40,406)
Net liabilities	3,878	(3,878)	22,262	(22,262)
Income before tax	(3,878)	3,878	(22,262)	22,262
Equity	(2,714)	2,714	(15,583)	15,583

The carrying value of reserve for outstanding losses, gross and net of reinsurance, as at December 31, 2020 and 2019 are presented in Note 9.

# (b) Unexpired risk reserves (Note 9)

The Branch calculates for the URR at 75th level percentile of sufficiency using the best estimate of future claims and expenses for all classes of business, including MfAD to address uncertainty in the estimate of unexpired risks. In order to arrive at the URR, the UPR for each class of business is multiplied by the expected loss ratio, adjusted for future expenses and MfAD.

The expected future claims include all claims which might occur during the unexpired period including: claims which are reported after the end of the unexpired exposure period, but have occurred within the unexpired exposure period; and claims which are reopened at any date, but have occurred within the unexpired exposure period. The expected future expenses include estimates of claims expenses and general policy maintenance expenses based on actual historical experience. The claims expense ratio is being applied to the gross unexpired risk reserves while the policy maintenance expense ratio is applied on the provision for unearned premiums.

The process of establishing liability estimates is subject to considerable variability as it requires the use of informed estimates and judgments. These estimates and judgments are based on numerous factors, and may be revised as additional experience becomes available or as regulations change. The Branch takes all reasonable steps to ensure that it has appropriate information regarding its unexpired risk exposures.

Following the requirements of CL 2018-18, the Branch's reserve for unearned premiums was based on the UPR values as at December 31, 2020 and 2019, as the UPR is significantly higher based on the assessment made by management (Note 9). As such, the Branch no longer presented the necessary sensitivities related to URR.

#### (c) Determination of the incremental borrowing rate (Note 7)

The lease payments for the Branch's lease agreement are discounted using the interest rate implicit in the lease, or if not available, the Branch's incremental borrowing rate, being the rate that the Branch would have to pay to borrow the funds necessary to obtain an asset of similar value to the ROU asset in a similar economic environment with similar terms, security and conditions. The weighted average rate applied to measure the lease liabilities is 7.66%.

As at December 31, 2020, if the Branch's incremental borrowing rate increased/decreased by 1% while holding all other assumptions constant, the Branch's lease liabilities would be lower/higher by P35,292 and P35,523 (2019 - P232,510 and P235,559), respectively, and profit after tax and Head Office account would be lower/higher by P7,094 and P7,792 (2019 - P71,448 and P73,656), respectively.

#### (d) Share-based compensation (Note 13)

The expected life of the options is based on the expected exercise behavior of the stock option holders and is not necessarily indicative of the exercise patterns that may occur. The volatility is based on the average historical price volatility which may be different from the expected volatility of the shares of stock of the Ultimate Parent.

The total amount to be expensed over the vesting period is determined by reference to the fair value of the instruments granted, excluding the impact of any non-market vesting conditions. The fair value of each instrument is expensed evenly over the period between grant and vesting dates. Non-market vesting conditions are included in assumptions about the number of instruments that are expected to become exercisable. At each reporting date, the entity revises its estimates of the number of options that are expected to become exercisable.

While the Branch believes that the assumptions used are reasonable and appropriate, significant differences in the actual experience or significant changes in the assumptions may materially affect the share-based payments. The Branch considers that it is impracticable to disclose with sufficient reliability the possible effects of sensitivities surrounding these assumptions at the reporting date.

The share-based compensation expense for the year ended December 31, 2020 amounts to P6,606,932 (2019 - P6,932,220) (Note 13).

#### (e) Retirement benefit obligation (Note 11)

The determination of the year-end balance of the Branch's retirement benefit obligation is dependent on the selection of certain assumptions used in calculating such amounts. Those assumptions include, among others, discount rate and salary increase rate. Due to the long-term nature of these plans, such estimates are subject to significant uncertainty.

In determining the appropriate discount rate, the Branch considers the market yield of government bonds with terms to maturity approximating the terms of the retirement liability as well as the expected rate of return on plan assets based on the average historical earnings of the fund assets. The assumed discount rates were determined using the market yields on Philippine government bonds with terms consistent with the expected employee benefit payout as at reporting date. Other key assumptions for retirement liability are based in part on current market conditions.

While the Branch believes that the assumptions are reasonable and appropriate, significant differences in actual experience or significant changes in assumptions may materially affect pension and other retirement obligations and employee benefits.

Sensitivity analysis for the significant actuarial assumptions is presented in Note 11.

The retirement benefit expense charged to profit or loss for the year ended December 31, 2020 amounts to P4,607,252 (2019 - P3,290,051) (Note 11).

# 19.2 Critical accounting judgments

# (a) Impairment of receivables and reinsurance recoverable on unpaid losses (Notes 3 and 5)

The Branch reviews its receivable balances, including those receivables arising from reinsurance arrangements, at each reporting date to assess whether an allowance for impairment should be recorded in profit or loss. In particular, judgment by management is required in the estimation of the amount and timing of future cash flows when determining the level of allowance required. Such assessment is based on assumptions about a number of factors and actual results may differ, resulting in future changes to the allowance.

The level of this allowance, or whether write-off is already warranted, is evaluated by management on the basis of factors that affect the collectability of the accounts. These factors include, but are not limited to the age of balances, financial status of counterparties, payment behavior and known market factors. The amount and timing of recorded expenses for any period would differ if the Branch made different judgments or utilized different estimates. An increase in allowance for impairment losses would increase recorded expenses and decrease net income.

Management believes that there are no impairment indicators as at December 31, 2020 and 2019 that have not been provided for with an allowance. As at December 31, 2020, allowance for impairment on receivables amounts to P87,485,553 (2019 - P129,918,613) (Note 3).

#### (b) Impairment of AFS financial assets (Note 4)

The Branch treats AFS financial assets classified as equity securities as impaired when there has been a significant or prolonged decline in the fair value below its cost. The determination of what is significant or prolonged decline or objective evidence of impairment requires judgment. For AFS financial assets classified as debt securities, the Branch first assesses at each reporting date whether an objective evidence of impairment exists. A financial asset or group of financial asset is impaired and impairment losses are incurred only if there is an objective evidence of impairment as a result of one or more loss events that occurred after the initial recognition of the asset (a 'loss event') and that loss event (or events) has an impact on the estimated future cash flows of the financial asset or group of financial assets that can be reliably estimated.

Management believes, based on its assessment, that the AFS financial assets are fully recoverable and not considered impaired as at reporting date.

#### (c) Impairment of non-financial assets (Notes 6 and 8)

The Branch assesses whether there are any indicators of impairment for property and equipment and other non-financial assets (i.e., Deferred service fees, Access fee, net) at each reporting date. These assets are reviewed for impairment whenever events or changes in circumstances indicate that the carrying amount of an asset may not be recoverable. An impairment loss would be recognized whenever evidence exists that the carrying value is not recoverable. An impairment loss is recognized for the amount by which the carrying amount of the asset exceeds its recoverable amount which is the higher of an asset's net selling price and value in use. For the purpose of assessing impairment, assets are grouped at the lowest levels for which there are separately identifiable cash flows.

The Branch has assessed that its property and equipment and other non-financial assets are not considered impaired as at December 31, 2020 and 2019.

# (d) Determination of the lease term (Note 7)

In determining the lease term, management considers all facts and circumstances that create an economic incentive to exercise an extension option, or not exercise a termination option. Extension options (or periods after termination options) are only included in the lease term if the lease is reasonably certain to be extended (or not terminated). The lease term is reassessed if an option is actually exercised (or not exercised) or the Branch becomes obliged to exercise (or not exercise) it. The assessment of reasonable certainty is revised only if a significant event or a significant change in circumstances occurs, which affects this assessment, and that is within the control of the lessee.

The Branch considers the factors below as the most relevant in assessing the options:

- If there are significant penalties to terminate (or not extend), the Branch is typically reasonably certain to extend (or not terminate).
- If any leasehold improvements are expected to have a significant remaining value, the Branch is typically reasonably certain to extend (or not terminate).
- Otherwise, the Branch considers other factors including historical lease durations and the costs and business disruption required to replace the leased asset.

The non-cancellable period of the Branch's lease agreement is 3 years and the Branch has no unilateral option to extend the lease. The lease payments are adjusted every year based on escalation clauses provided in the lease agreements. If the Branch exercises the renewal option, the lease payment in the renewal period will reflect the market rate. The Branch considers this in the determination of lease term only if it is reasonably certain to exercise the renewal option.

# (e) Recoverability of DIT assets (Note 15)

Management reviews at each reporting date the carrying amounts of DIT assets. The carrying amount of DIT assets is reduced to the extent that is no longer probable that sufficient future taxable profit will be available against which the related DIT assets can be utilized.

The Branch reviews the carrying amounts of DIT assets at each reporting date and reduces DIT assets to the extent that it is no longer probable that sufficient taxable income will be available to allow all or part of the DIT assets to be utilized. Based on the Branch's assessment and judgment, the DIT assets at the reporting date are fully recoverable.

#### (f) Determination of functional currency

In determining functional currency, the Branch considers the primary economic and regulatory environment in which it operates that influences price for policies written and assumed as well as claims pay-outs. The Branch considers the currency that mainly influences costs of taking calculated risks which drives the pricing charged to its policyholders. Majority of the Branch's premium revenues from policies written and assumed are generated and recorded in Philippine Peso. Moreover, a significant portion of its claim pay-outs are calculated and disbursed using Philippine Peso.

Management uses its judgment to determine the functional currency that most faithfully represents the economic effects of the underlying transactions, events and conditions. As part of this approach, management gives priority to the primary indicators before considering the additional indicators, which are designed to provide only additional supporting evidence to determine an entity's functional currency.

Based on its assessment, the Branch management has ascertained that Philippine Peso is the appropriate functional and presentation currency.

#### 20 Financial risk, insurance risk and capital management

The activities of the Branch expose it to a variety of risks such as insurance and financial risks. The overall objective of risk management is to focus on insurance contingencies and the unpredictability of financial markets and to minimize potential adverse effects on the financial position and results of operations of the Branch.

The Branch, through its corporate governance initiatives, established the Enterprise Risk Management ("ERM") Committee composed of the Country President and department heads to identify, assess and quantify risks posed on the Branch as a whole. Remedial and corrective actions to minimize or manage the risks are implemented and monitored. The ERM Committee reports to the Regional ERM Committee.

# 20.1 Financial risk

The Branch is exposed to financial risk through its financial assets and liabilities and insurance contract liabilities. In particular, the key financial risk that the Branch is exposed to is that the proceeds from its financial assets are not sufficient to fund the obligations arising from its financial liabilities and insurance contracts. The most important components of this financial risk are market risk, credit risk, and liquidity risk.

# (a) Market risk

Market risk is the risk that the fair value or future cash flows of a financial instrument will fluctuate because of changes in market prices. Market risk comprises three types of risks: market prices (price risk), foreign exchange rates (foreign exchange risk) and market interest rates (cash flow and fair value interest rate risks).

# (i) Price risk

The Branch's price risk exposure at year-end relates to financial assets and liabilities whose values will fluctuate as a result of changes in market prices, principally on AFS equity securities. Such investment securities are subject to price risk due to changes in market values of instruments arising either from factors specific to individual instruments or their issuers or factors affecting all instruments traded in the market.

The Branch's market risk policy requires it to manage such risks by setting and monitoring objectives and constraints on investments, diversification plan, limits on investment in each sector and market, and careful and planned use of derivative instruments.

The amount of exposure is deemed immaterial with the Branch having insignificant amount of investment in equity securities at December 31, 2020 and 2019 (Note 4).

The Branch is not exposed to commodity price risk.

# (ii) Foreign exchange risk

Foreign exchange risk is the risk that the value of a financial instrument will fluctuate because of changes in foreign exchange rates. The Branch is exposed to both transactional and translational fluctuations in the value of its monetary assets and liabilities due to exchange rate movements of foreign currencies.

Transactional exposure arises from income earned and expenses paid in currencies other than the Branch's functional currency (Philippine Peso or "PHP"). Translational exposure arises on the conversion of the foreign currency denominated assets and liabilities into Philippine Peso.

The Branch has US dollar-denominated insurance business. Currency exposures arise from the holding of monetary assets and liabilities denominated in US dollar ("USD"). The Branch minimizes its exposure to any significant foreign exchange rate risk by adopting benchmark duration and currency mix as recommended by the Branch's investment manager.

The details of the Branch's USD-denominated monetary assets and liabilities as at December 31 are as follows:

	2020	2019
Monetary assets		
Cash and cash equivalents	2,906,709	3,577,319
Receivables, net	1,725,567	2,219,422
AFS securities	7,827,231	7,925,018
Reinsurance recoverable on unpaid losses	2,972,498	24,034
Other assets	659,408	214
	16,091,412	13,746,007
Monetary liabilities		
Losses and claims payable	3,036,761	25,285
Due to ceding companies and reinsurers	2,604,455	1,699,454
Accounts payable and accrued expenses	1,290,631	1,086,329
· ·	6,931,847	2,811,068
Net USD-denominated monetary asset position	9,159,565	10,934,939
Exchange rate to PHP	48.06	50.86
PHP equivalent	440,208,685	556,150,998

The analysis below is performed for reasonable possible movements of USD-PHP exchange rates as projected by the Branch based on average fluctuations during the year, with all other variables held constant, showing the impact on net income and equity (due to changes in fair value of currency-sensitive monetary assets and liabilities). The rates used are based on average fluctuations during the year.

	Shift in USD-PHP exchange rates	Impact on net income and equity
December 31, 2020	+/- 2.20%	+/- 6,770,940
December 31, 2019	+/- 1.24%	+/- 4,819,837

#### (iii) Interest rate risk

The main risk that the Branch faces due to the nature of its investments and liabilities is interest rate risk. Interest rate risk is the risk that the value/future cash flows of a financial instrument will fluctuate because of changes in market interest rates.

Floating-rate instruments expose the Branch to cash flow interest risk, whereas fixed interest rate instruments expose the Branch to fair value interest rate risk. The Branch is not exposed to cash flow interest rate risk as none of its financial assets or liabilities (including lease liabilities) have floating interest rates.

Lease liabilities incur interest at a predetermined rate, unless circumstances arise which would trigger a remeasurement of lease liabilities using an updated interest rate. There have been no such instances as at and for the year ended December 31, 2020 and 2019.

The Branch's exposure is only on fair value interest rate risk in respect of debt securities classified as AFS securities which bear fixed interest rates.

The sensitivity analysis below is performed by the Branch for reasonable possible shift of 100 basis points in interest rates of AFS debt securities, with all other variables held constant, showing the impact on fair value changes on AFS financial assets in the statement of total comprehensive income and on accumulated OCI gain (loss) in the statement on financial position:

	20	2020		)19
	Before tax	After tax	Before tax	After tax
+ 100 basis points	(60,139,306)	(42,097,514)	(39,994,474)	(27,996,132)
- 100 basis points	64,091,958	44,864,371	42,173,326	29,521,328

Interest rate risk is managed by targeting a desired return which is reviewed periodically based on the long-term view of the Branch on interest rates. Strict investment guidelines, as approved by the Executive Audit Committee of the Head Office and the IC, are in place and reviewed regularly to provide the general direction for the investment funds and to monitor the risk undertaken.

# (b) Credit risk

Credit risk is the risk that one party to a financial instrument will fail to discharge an obligation and cause the other party to incur a financial loss. Credit risk represents the loss that would be recognized if counterparties to insurance, reinsurance and investment transactions are unable or unwilling to fulfill their payment obligations.

The table below provides information regarding the Branch's financial assets subject to credit risk as at December 31:

	2020	2019
Cash and cash equivalents	296,174,032	526,553,349
Receivables		
Insurance balances receivable, net		
Premiums receivable	235,749,686	347,102,295
Due from ceding companies and reinsurers	23,860,673	75,510,871
Accrued interest receivable	31,512,732	18,409,941
Receivable from related parties	12,891,877	13,818,114
AFS debt securities	1,900,659,562	1,456,786,574
Reinsurance assets		
Reinsurance recoverable on unpaid losses	731,769,148	212,659,374
Other assets		
Refundable service deposits	8,005,000	8,005,000
Refundable lease deposits	5,963,117	6,187,914
Receivables from employees	448,026	360,066
Security fund	75,704	75,704
	3,247,109,558	2,665,469,202

The carrying values of financial assets shown above represent the maximum exposure to credit risk at the reporting dates.

There are no collaterals held by the Branch in relation to its financial assets as at December 31, 2020 and 2019.

Credit quality of the Branch's financial assets

#### (i) Cash in bank and cash equivalents

As a credit risk mitigation step, the Branch maintains banking relationships only with reputable financial institutions which are either locally classified as universal, commercial or thrift banks. Exposures with banking institutions at December 31 are summarized as follows:

	2020	2019
Commercial banks	254,176,899	483,665,222
Universal banks	41,997,133	42,888,127
	296,174,032	526,553,349

#### (ii) Receivables; Reinsurance recoverable on unpaid losses

Receivables as at December 31 are summarized as follows:

	Neither past	Past	Past due but not impaired			
	due nor	1-90	91-180	More than	_	
2020	impaired	days	days	180 days	Impaired	Total
Receivables						
Premiums receivable						
Agents and brokers	102,329,613	44,569,032	4,769,948	-	65,720,829	217,389,421
Related companies	13,996,877	45,226,597	847,586	24,010,035	-	84,081,094
Due from ceding companies and reinsurers						
Related companies	23,860,673	-	-	-	10,890,029	34,750,702
Non-related companies	-	-	-	-	10,874,695	10,874,695
Accrued interest receivable	31,512,732	-	-	-	-	31,512,732
Receivable from related parties	12,891,877	-	-	-	-	12,891,877
Reinsurance recoverable on unpaid losses	731,769,148	-	-	-	-	731,769,148
·	916,360,920	89,795,629	5,617,534	24,010,035	87,485,553	1,123,269,671
	Neither past	Past	due but not imp	aired		
	due nor	1-90	91-180	More than		
2019	impaired	days	days	180 days	Impaired	Total
Receivables						
Premiums receivable						
Agents and brokers	210,587,179	20,057,548	11,125,074	15,606,563	109,569,732	366,946,096
Related companies	4,823,042	28,654,516	6,515,579	49,732,794	-	89,725,931
Due from ceding companies and reinsurers						
Related companies	-	1,521,151	17,373,963	51,532,315	-	70,427,429
Non-related companies	-	643,956	2,244,329	2,195,157	20,348,881	25,432,323
Accrued interest receivable	18,409,941	-	-	-	-	18,409,941
Receivable from related parties	13,818,114	-	-	-	-	13,818,114
Reinsurance recoverable on unpaid losses	212,659,374	-	-	-	-	212,659,374
	460,297,650	50,877,171	37,258,945	119,066,829	129,918,613	797,419,208

The Branch's receivables consist primarily of receivable from agents and brokers, due from ceding companies and reinsurers and receivable from related parties.

The Credit Committee monitors credit risk on a monthly basis. Impaired accounts are fully provided as at reporting periods.

# (iii) Reinsurance receivable balances

Reinsurance is used to manage insurance risks. This does not, however, discharge the Branch's liability as primary insurer. If a reinsurer fails to pay a claim for any reason, the Branch remains liable for the payment to the policyholder. The Branch conducts business based on an approved list of reinsurers as determined by the Head Office.

The Branch restricts its exposure to credit losses from its reinsurance business by staying within the underwriting limit authority provided by Head Office.

The credit risk arising from insurance is closely monitored by the Receivable Management Team on an ongoing basis. Monthly statements of accounts are sent to intermediaries and clients and are reconciled with their records.

Exposure to credit risk is not assessed to be significant because reinsurance balances are made with counterparties with strong financial condition. There has been no history of significant credit losses with respect to these balances.

# (iv) AFS debt securities

One of the Branch's primary objectives is the preservation of its portfolio by mitigating credit risk which is the risk of loss due to failure of the issuer to make good on its obligation when due. This is mitigated by investing largely in US dollar and Peso denominated treasury bonds. Indicative prices of Republic of the Philippines ("ROP") treasury bonds are continuously monitored to ensure that investment returns are maximized. Within the guidelines provided by the IC, the investment consultant appointed by Head Office ensures that the Branch invests in ROP bonds with the highest return of investment.

AFS debt securities are debt instruments issued by the ROP which is rated as BBB by Standard & Poor's as at December 31, 2020 and 2019.

There is no anticipated material exposure to credit risk on AFS securities.

#### (v) Other assets

The Branch's other assets at December 31, 2019 and 2018 consist mainly of refundable lease deposit, security fund and refundable service deposits from various unrated counterparties. There is no anticipated material exposure to credit risk on other assets.

# (c) Liquidity risk

Liquidity or funding risk is the risk that an entity will encounter difficulty in raising funds to meet commitments associated with financial instruments. Liquidity risk may result from either the inability to sell financial assets quickly at their fair values; or the counterparty failing on repayment of a contractual obligation; or the insurance contract liability falling due for payment earlier than expected; or inability to generate cash inflows as anticipated.

The Branch manages liquidity through an assessment of the minimum amount of funds needed to meet operating and investment requirements; setting up of normal and contingency funding plans; specifying the sources of funding; maintaining counterparty exposures within approved limit; and periodic reporting and review of the credit facilities made available to the Branch.

It is unusual for an entity primarily transacting in insurance business to predict the requirements of funding with absolute certainty as theory of probability is applied on insurance contracts to ascertain the likely provision and the time period when such liabilities will require settlement. The amounts and maturities in respect of insurance liabilities are thus based on management's best estimate based on statistical techniques and past experience.

The amounts disclosed in the table below are the expected contractual undiscounted cash flows of financial assets and liabilities as at December 31, which the Branch uses to manage the inherent liquidity risk:

Financial assets	2020	Up to 1 year	1 to 3 years	Over 3 years	Total
Receivables (including future interest on lease)   304,084,069   -   -   304,084,069   AFS debt securities   439,509,998   680,914,248   840,126,392   1,960,550,638   Reinsurance recoverable on unpaid losses   731,769,148   448,026   5,963,117   8,080,704   14,491,847   Total financial assets   1,771,985,273   686,877,365   848,207,096   3,307,069,734   Total financial liabilities   1,771,985,273   686,877,365   848,207,096   3,307,069,734   Recoverable and accrued expenses (including future interest on lease)   978,459,751   -   -   978,459,751   978,79,761   -   -   507,879,761   -   -   507,879,761   -   -   38,353,117   Accounts payable and accrued expenses (including future interest on lease)   203,225,651   -   -   203,225,651   -   -   203,225,651   -   -   203,225,651   1,727,918,280   -   1,727,918,280   1,727,918,280   -   1,727,918,280   1,579,151,454   Receivables (including future interest on lease)   44,066,993   686,877,365   848,207,096   1,579,151,454   Receivables (including future interest on lease)   459,775,411   3,700,643   -   463,476,054   AFS debt securities   240,214,716   1,008,363,576   406,685,517   1,655,263,809   Reinsurance recoverable on unpaid losses   240,214,716   1,008,363,576   406,685,517   1,655,263,809   Reinsurance recoverable on unpaid losses   212,659,374   -   -   212,659,374	Financial assets				
lease)	Cash and cash equivalents	296,174,032	=	=	296,174,032
AFS debt securities Reinsurance recoverable on unpaid losses Other assets Other assets A48,026 5,963,117 Roll financial assets 1,771,985,273 686,877,365 848,207,096 3,307,069,734 Financial liabilities Losses and claims payable Losses and cash equivalents Cash and cash equivalents Receivables (including future interest on lease) Losses and claims payable Reinsurance recoverable on unpaid losses Other assets Total financial assets Losses and claims payable L	Receivables (including future interest on				
Reinsurance recoverable on unpaid losses	lease)	304,084,069	-	-	304,084,069
Other assets         448,026         5,963,117         8,080,704         14,491,847           Total financial assets         1,771,985,273         686,877,365         848,207,096         3,307,069,734           Financial liabilities         Losses and claims payable         978,459,751         -         -         978,459,751           Due to ceding companies and reinsurers         507,879,761         -         -         507,879,761           Funds held for reinsurers         38,353,117         -         -         38,353,117           Accounts payable and accrued expenses (including future interest on lease)         203,225,651         -         -         203,225,651           Total net financial asset position         44,066,993         686,877,365         848,207,096         1,579,151,454           Enancial assets         2019         Up to 1 year         1 to 3 years         Over 3 years         Total           Financial assets         526,553,349         -         -         526,553,349           Receivables (including future interest on lease)         459,775,411         3,700,643         -         463,476,054           AFS debt securities         240,214,716         1,008,363,576         406,685,517         1,655,263,809           Reinsurance recoverable on unpaid losses Other assets <td>AFS debt securities</td> <td>439,509,998</td> <td>680,914,248</td> <td>840,126,392</td> <td>1,960,550,638</td>	AFS debt securities	439,509,998	680,914,248	840,126,392	1,960,550,638
Total financial assets         1,771,985,273         686,877,365         848,207,096         3,307,069,734           Financial liabilities         Losses and claims payable         978,459,751         -         -         978,459,751           Due to ceding companies and reinsurers         507,879,761         -         -         507,879,761           Funds held for reinsurers         38,353,117         -         -         38,353,117           Accounts payable and accrued expenses (including future interest on lease)         203,225,651         -         -         203,225,651           Total net financial asset position         44,066,993         686,877,365         848,207,096         1,579,151,454           Total net financial assets         2019         Up to 1 year         1 to 3 years         Over 3 years         Total           Financial assets         Cash and cash equivalents         526,553,349         -         -         526,553,349           Receivables (including future interest on lease)         459,775,411         3,700,643         -         -         463,476,054           AFS debt securities         240,214,716         1,008,363,576         406,685,517         1,655,263,809           Reinsurance recoverable on unpaid losses         212,659,374         -         -         212,659,374	Reinsurance recoverable on unpaid losses	731,769,148			731,769,148
Financial liabilities	Other assets		5,963,117	8,080,704	14,491,847
Losses and claims payable   978,459,751   -   -   978,459,751   Due to ceding companies and reinsurers   507,879,761   -   -   507,879,761   Funds held for reinsurers   38,353,117   -   -   38,353,117     -   -   38,353,117     -   -   38,353,117     -   -   38,353,117     -   -   38,353,117     -   -   203,225,651     -   203,225,651     -   203,225,651     -   203,225,651     -   203,225,651     -   203,225,651     -   203,225,651     -   203,225,651     -   203,225,651     -   203,225,651     -   203,225,651     -   203,225,651     -   203,225,651     -   203,225,651     -   203,225,651     -   203,225,651       -   203,225,651       -   203,225,651     -   203,225,651       -   203,225,651     -   203,225,651     -   203,225,651     -   203,225,651     -   203,225,651     -   203,225,651     -   203,225,651     -   203,225,651     -   203,225,651     -   203,225,651     -   203,225,651     -   203,225,651     -   203,225,651       203,225,651     203,225,651     203,225,651     203,225,651     203,225,651     203,225,651   203,225,651     203,225,651,334     203,225,651   203,225,651   203,225,651   203,225,651,334     203,225,651   203,225,651   203,225,651   203,225,651   203,225,651   203,225,651   203,225,651   203,225,651   203,225,651   203,225,651   203,225,651   203,225,651   203,225,651   2	Total financial assets	1,771,985,273	686,877,365	848,207,096	3,307,069,734
Due to ceding companies and reinsurers   507,879,761   -   -   507,879,761   Funds held for reinsurers   38,353,117   -   -   38,353,117   Accounts payable and accrued expenses (including future interest on lease)   203,225,651   -   -   203,225,651   -   203,225,651   -   -   1,727,918,280   Total net financial asset position   44,066,993   686,877,365   848,207,096   1,579,151,454	Financial liabilities				
Funds held for reinsurers	Losses and claims payable	978,459,751	-	-	978,459,751
Accounts payable and accrued expenses (including future interest on lease)    203,225,651	Due to ceding companies and reinsurers	507,879,761	-	-	507,879,761
(including future interest on lease)         203,225,651         -         -         203,225,651           Total net financial asset position         44,066,993         686,877,365         848,207,096         1,579,151,454           Financial assets           Cash and cash equivalents         526,553,349         -         -         526,553,349           Receivables (including future interest on lease)         459,775,411         3,700,643         -         463,476,054           AFS debt securities         240,214,716         1,008,363,576         406,685,517         1,655,263,809           Reinsurance recoverable on unpaid losses         212,659,374         -         -         212,659,374           Other assets         360,066         6,187,914         8,080,704         14,628,684           Total financial lassets         1,439,562,916         1,018,252,133         414,766,221         2,872,581,270           Financial liabilities         Losses and claims payable         391,869,838         -         -         391,869,838           Due to ceding companies and reinsurers         545,741,070         -         -         545,741,070           Funds held for reinsurers         35,597,876         -         -         35,597,876           Accounts payable and accrued expenses	Funds held for reinsurers	38,353,117	-	-	38,353,117
1,727,918,280	Accounts payable and accrued expenses				
Total net financial asset position         44,066,993         686,877,365         848,207,096         1,579,151,454           2019         Up to 1 year         1 to 3 years         Over 3 years         Total           Financial assets         Cash and cash equivalents         526,553,349         -         -         526,553,349           Receivables (including future interest on lease)         459,775,411         3,700,643         -         463,476,054           AFS debt securities         240,214,716         1,008,363,576         406,685,517         1,655,263,809           Reinsurance recoverable on unpaid losses         212,659,374         -         -         212,659,374           Other assets         360,066         6,187,914         8,080,704         14,628,684           Total financial assets         1,439,562,916         1,018,252,133         414,766,221         2,872,581,270           Financial liabilities         391,869,838         -         -         391,869,838           Due to ceding companies and reinsurers         545,741,070         -         -         545,741,070           Accounts payable and accrued expenses (including future interest on lease)         191,644,080         14,897,250         -         206,541,330           1,164,852,864         14,897,250         -	(including future interest on lease)	203,225,651	-	-	203,225,651
Description		1,727,918,280	-	-	1,727,918,280
Financial assets Cash and cash equivalents Receivables (including future interest on lease) AFS debt securities Cincluding future interest on lease) Reinsurance recoverable on unpaid losses Other assets  Total financial assets  Losses and claims payable Due to ceding companies and reinsurers Accounts payable and accrued expenses (including future interest on lease)  Financial dassets  Cash and cash equivalents  526,553,349  463,476,054  459,775,411 3,700,643 - 466,685,517 1,655,263,809  212,659,374 212,659,374  61,87,914 8,080,704 14,628,684  71,018,252,133 141,766,221 2,872,581,270  72,872,581,270  73,918,69,838 73,918,69,838 74,1070 75,741,070 75,750,741 76,750,741 77,750,714	Total net financial asset position	44,066,993	686,877,365	848,207,096	1,579,151,454
Financial assets Cash and cash equivalents Receivables (including future interest on lease) AFS debt securities Cincluding future interest on lease) Reinsurance recoverable on unpaid losses Other assets  Total financial assets  Losses and claims payable Due to ceding companies and reinsurers Accounts payable and accrued expenses (including future interest on lease)  Financial dassets  Cash and cash equivalents  526,553,349  463,476,054  459,775,411 3,700,643 - 466,685,517 1,655,263,809  212,659,374 212,659,374  61,87,914 8,080,704 14,628,684  71,018,252,133 141,766,221 2,872,581,270  72,872,581,270  73,918,69,838 73,918,69,838 74,1070 75,741,070 75,750,741 76,750,741 77,750,714					
Cash and cash equivalents       526,553,349       -       -       526,553,349         Receivables (including future interest on lease)       459,775,411       3,700,643       -       463,476,054         AFS debt securities       240,214,716       1,008,363,576       406,685,517       1,655,263,809         Reinsurance recoverable on unpaid losses Other assets       212,659,374       -       -       212,659,374         Other assets       360,066       6,187,914       8,080,704       14,628,684         Total financial assets       1,439,562,916       1,018,252,133       414,766,221       2,872,581,270         Financial liabilities         Losses and claims payable       391,869,838       -       -       391,869,838         Due to ceding companies and reinsurers       545,741,070       -       -       545,741,070         Funds held for reinsurers       35,597,876       -       -       35,597,876         Accounts payable and accrued expenses (including future interest on lease)       191,644,080       14,897,250       -       206,541,330         1,164,852,864       14,897,250       -       1,179,750,114	2019	Up to 1 year	1 to 3 years	Over 3 years	Total
Receivables (including future interest on lease)       459,775,411       3,700,643       -       463,476,054         AFS debt securities       240,214,716       1,008,363,576       406,685,517       1,655,263,809         Reinsurance recoverable on unpaid losses       212,659,374       -       -       -       212,659,374         Other assets       360,066       6,187,914       8,080,704       14,628,684         Total financial assets       1,439,562,916       1,018,252,133       414,766,221       2,872,581,270         Financial liabilities         Losses and claims payable       391,869,838       -       -       391,869,838         Due to ceding companies and reinsurers       545,741,070       -       -       545,741,070         Funds held for reinsurers       35,597,876       -       -       35,597,876         Accounts payable and accrued expenses (including future interest on lease)       191,644,080       14,897,250       -       206,541,330         1,164,852,864       14,897,250       -       1,179,750,114	Financial assets				
lease)       459,775,411       3,700,643       -       463,476,054         AFS debt securities       240,214,716       1,008,363,576       406,685,517       1,655,263,809         Reinsurance recoverable on unpaid losses       212,659,374       -       -       212,659,374         Other assets       360,066       6,187,914       8,080,704       14,628,684         Total financial assets       1,439,562,916       1,018,252,133       414,766,221       2,872,581,270         Financial liabilities       2391,869,838       -       -       391,869,838         Due to ceding companies and reinsurers       545,741,070       -       -       545,741,070         Funds held for reinsurers       35,597,876       -       -       35,597,876         Accounts payable and accrued expenses (including future interest on lease)       191,644,080       14,897,250       -       206,541,330         1,164,852,864       14,897,250       -       1,179,750,114	Cash and cash equivalents	526,553,349	-	-	526,553,349
AFS debt securities 240,214,716 1,008,363,576 406,685,517 1,655,263,809 Reinsurance recoverable on unpaid losses 212,659,374 212,659,374 Other assets 360,066 6,187,914 8,080,704 14,628,684 Total financial assets 1,439,562,916 1,018,252,133 414,766,221 2,872,581,270 Financial liabilities Losses and claims payable 391,869,838 391,869,838 Due to ceding companies and reinsurers 545,741,070 545,741,070 Funds held for reinsurers 35,597,876 35,597,876 Accounts payable and accrued expenses (including future interest on lease) 191,644,080 14,897,250 - 206,541,330 1,164,852,864 14,897,250 - 1,179,750,114	Receivables (including future interest on				
Reinsurance recoverable on unpaid losses         212,659,374         -         -         212,659,374           Other assets         360,066         6,187,914         8,080,704         14,628,684           Total financial assets         1,439,562,916         1,018,252,133         414,766,221         2,872,581,270           Financial liabilities         20,972,581,270         -         -         391,869,838         -         -         391,869,838         -         -         391,869,838         -         -         545,741,070         -         -         545,741,070         -         -         545,741,070         -         -         35,597,876         -         -         35,597,876         -         -         35,597,876         -         -         35,597,876         -         -         206,541,330         -         206,541,330         -         1,179,750,114         -         1,179,750,114         -         -         1,179,750,114         -         -         1,179,750,114         -         -         -         1,179,750,114         -         -         -         -         -         -         -         -         -         -         -         -         -         -         -         -         -         -	lease)	459,775,411	3,700,643	=	463,476,054
Other assets         360,066         6,187,914         8,080,704         14,628,684           Total financial assets         1,439,562,916         1,018,252,133         414,766,221         2,872,581,270           Financial liabilities           Losses and claims payable         391,869,838         -         -         391,869,838           Due to ceding companies and reinsurers         545,741,070         -         -         545,741,070           Funds held for reinsurers         35,597,876         -         -         35,597,876           Accounts payable and accrued expenses (including future interest on lease)         191,644,080         14,897,250         -         206,541,330           1,164,852,864         14,897,250         -         1,179,750,114	AFS debt securities	240,214,716	1,008,363,576	406,685,517	1,655,263,809
Total financial assets         1,439,562,916         1,018,252,133         414,766,221         2,872,581,270           Financial liabilities         20,872,581,270         391,869,838         39	Reinsurance recoverable on unpaid losses	212,659,374	=	=	212,659,374
Financial liabilities         Losses and claims payable       391,869,838       -       -       391,869,838         Due to ceding companies and reinsurers       545,741,070       -       -       545,741,070         Funds held for reinsurers       35,597,876       -       -       35,597,876         Accounts payable and accrued expenses (including future interest on lease)       191,644,080       14,897,250       -       206,541,330         1,164,852,864       14,897,250       -       1,179,750,114	Other assets		6,187,914	8,080,704	14,628,684
Losses and claims payable       391,869,838       -       -       391,869,838         Due to ceding companies and reinsurers       545,741,070       -       -       545,741,070         Funds held for reinsurers       35,597,876       -       -       35,597,876         Accounts payable and accrued expenses (including future interest on lease)       191,644,080       14,897,250       -       206,541,330         1,164,852,864       14,897,250       -       1,179,750,114	Total financial assets	1,439,562,916	1,018,252,133	414,766,221	2,872,581,270
Due to ceding companies and reinsurers       545,741,070       -       -       545,741,070         Funds held for reinsurers       35,597,876       -       -       35,597,876         Accounts payable and accrued expenses (including future interest on lease)       191,644,080       14,897,250       -       206,541,330         1,164,852,864       14,897,250       -       1,179,750,114	Financial liabilities				
Due to ceding companies and reinsurers       545,741,070       -       -       545,741,070         Funds held for reinsurers       35,597,876       -       -       35,597,876         Accounts payable and accrued expenses (including future interest on lease)       191,644,080       14,897,250       -       206,541,330         1,164,852,864       14,897,250       -       1,179,750,114	Losses and claims payable	391,869,838	-	-	391,869,838
Accounts payable and accrued expenses (including future interest on lease) 191,644,080 14,897,250 - 206,541,330 1,164,852,864 14,897,250 - 1,179,750,114	Due to ceding companies and reinsurers	545,741,070	-	-	545,741,070
(including future interest on lease)         191,644,080         14,897,250         -         206,541,330           1,164,852,864         14,897,250         -         1,179,750,114		35,597,876	-	-	35,597,876
(including future interest on lease)         191,644,080         14,897,250         -         206,541,330           1,164,852,864         14,897,250         -         1,179,750,114	Accounts payable and accrued expenses				
1,164,852,864 14,897,250 - 1,179,750,114	(including future interest on lease)	191,644,080	14,897,250	-	206,541,330
		1,164,852,864	14,897,250	-	1,179,750,114
	Total net financial asset position		1,003,354,883	414,766,221	

Accounts payable and accrued expenses exclude payables to government agencies.

It is unusual for a company primarily transacting insurance business to predict the requirements of funding with absolute certainty as theory of probability is applied on insurance contracts to ascertain the likely provision and the time period when such liabilities will require settlement. The amounts and maturities in respect of insurance liabilities are thus based on management's best estimate using information that develops during the course of the loss adjustment process.

Management expects to settle the above financial liabilities in accordance with their maturity dates.

The financial assets which are primarily held to manage insurance contract liabilities are sufficient to finance operations, pay financial liabilities and to mitigate the effects of fluctuations in cash flows.

#### 20.2 Fair value measurement

The aggregate fair value of the Branch's AFS debt securities at December 31, 2020 amounting to P1,900,659,562 (2019 - P1,456,786,574) (Note 4) is estimated using quoted market prices for securities with similar credit, maturity and yield characteristics. Such valuation technique falls under Level 2 of the fair value hierarchy.

The aggregate fair value of the Branch's AFS equity securities at December 31, 2020 amounting to P472,752 (2019 - P585,648) (Note 4) is determined based on market prices of securities traded in an active market. Such valuation technique falls under Level 1 of the fair value hierarchy.

There are no other financial instruments measured at fair value at December 31, 2020 and 2019.

The carrying amounts of the Branch's other financial assets and liabilities approximate their fair values as at December 31, 2020 and 2019.

There are no financial instruments classified as Level 3.

The Branch applies the policy to recognize the transfers into and transfer out of the levels of fair value hierarchy as of the end of the year during which the event or change in circumstances has caused the transfer. There were no transfers in and out of the fair value levels 1, 2 and 3 for the years ended December 31, 2020 and 2019.

The Branch does not have assets or liabilities measured at fair value on a non-recurring basis as at and for the years ended December 31, 2020 and 2019. Likewise, there are no assets not carried at fair value but for which the fair value is disclosed as at and for the years ended December 31, 2020 and 2019.

# 20.3 Insurance risk

The risk under an insurance contract is the possibility of occurrence of an insured event and uncertainty of the amount and timing of any resulting claim. The principal risk the Branch faces under such contracts is that the actual claims will exceed the carrying amount of insurance liabilities. This could occur due to any of the following:

- Occurrence risk the possibility that the number of insured events will differ from those expected.
- Severity risk the possibility that the cost of the events will differ from those expected.
- Development risk the possibility that changes may occur in the amount of an insurer's obligation at the end of the contract period.

The variability of risks is improved by diversification of risk of loss to a large portfolio of insurance contracts as a more diversified portfolio is less likely to be affected across the board by a change in any subset of the portfolio. The variability of risks is also improved by careful selection and implementation of underwriting strategies and guidelines. The policies and procedures are developed internally and mandated by the regional and corporate offices of the Head Office.

The business of the Branch comprises primarily of short-term non-life insurance contracts. For non-life insurance contracts, claims are often affected by accidents, natural disasters, calamities and the like.

These risks currently do not vary significantly in relation to the location of the risk insured by the Branch while undue concentration by amounts could have an impact on the severity of benefit payments on a portfolio basis.

The Branch has an objective to control and minimize insurance risk, to reduce volatility of operating profits. The Branch manages insurance risk through the following mechanisms:

- The use and maintenance of sophisticated management information systems that provide up-to-date, accurate and reliable data on risk exposure at any point in time.
- Guidelines are issued for concluding insurance contracts and assuming insurance risks.
- Proactive claims handling procedures are followed to investigate and adjust claims thereby preventing settlement of dubious or fraudulent claims.
- Reinsurance is used to limit the Branch's exposure to large claims by placing risk with reinsurers providing high security.
- Diversification is accomplished by achieving sufficiently large population of risks to reduce the variability of the expected outcome. The diversification strategy seeks to ensure that underwritten risks are well diversified in terms of type and amount of risk, industry and geography.

The table below sets out the Branch's concentration of insurance risk by line of business as at December 31 based on sum assured:

	Before re	Before reinsurance		nsurance
	Sum assured	Concentration	Sum assured	Concentration
Line of business	(in thousands)	(%)	(in thousands)	(%)
As at December 31, 2020				
A&H	706,192,971	72.31	484,606,232	98.81
Fire	163,015,274	16.69	266,938	0.05
Marine	10,735,000	1.10	4,225	0.00
Engineering	6,021,052	0.62	19,723	0.00
Others	90,638,410	9.28	5,521,737	1.13
	976,602,707	100.00	490,418,855	100.00
As at December 31, 2019				
A&H	751,012,145	58.80	623,378,611	98.06
Marine	185,122,167	14.49	72,861	0.01
Fire	159,838,366	12.51	261,736	0.04
Engineering	2,324,541	0.18	7,614	0.00
Others	178,891,725	14.02	11,984,738	1.89
	1,277,188,944	100.00	635,705,560	100.00

# 20.4 Capital management

The Branch's capital pertains to statutory deposits from its Head Office. The Branch's objective when managing capital is to meet the minimum statutory capitalization requirement.

The Branch maintains a certain level of capital to ensure compliance to statute and to adequately protect the policyholders. The level of capital maintained is usually higher than the minimum capital requirements set by the regulators and the amount computed under the Risk-Based Capital ("RBC") Model.

The operations of the Branch are subject to the regulatory requirements of the IC. Such regulations not only prescribe approval and monitoring of activities but also impose certain restrictive provisions (e.g., fixed capitalization requirements, RBC requirements).

IC is interested in protecting the rights of the policyholders and maintaining close vigil to ensure that the Branch is satisfactorily managing its affairs for the benefit of the policyholders. At the same time, IC is also interested in ensuring that the Branch maintains an appropriate solvency position to meet liabilities arising from claims and that the risk levels are at acceptable levels.

No changes were made to the Branch's capital base, objectives, policies and processes from the previous year.

# (a) Minimum paid-up capital and net worth requirement

Section 200 of the amended Code provides that an insurance company doing business in the Philippines shall at all times maintain the minimum paid-up capital, and net worth requirements as prescribed by the Insurance Commissioner. Net worth shall consist of paid-up capital, retained earnings, unimpaired surplus, and revaluation of assets as may be approved by the Insurance Commissioner.

Under Section 194 of the amended Code, domestic insurance companies' required minimum paid up capital and net worth is as follows:

	Amount
By June 30, 2013	P250 million
By December 31, 2017	550 million
By December 31, 2019	900 million
By December 31, 2022	1.3 billion

Currently, management benchmarks its target capital level to the regulatory minimum, providing allowance for potential catastrophe losses, modest expansion and fluctuations in values of assets. The risk management function identifies the areas at its operations where capital can be substantially exposed. These are effectively addressed by the Branch's underwriting, reinsurance and credit policies.

Management monitors its target capital level on a quarterly basis. Management is required by internal governance standards to report any situation that may lead to a breach of minimum required capital levels to the Executive Audit Committee to address any corrective action required to preserve the capital level.

On May 15, 2020, the IC issued CL No. 2020-60, which provides regulatory relief on net worth requirements where all insurance companies already in compliance with the net worth requirements under Section 194 of the amended Code before the declaration of the enhanced community quarantine affected by the crisis are relieved from the quarterly compliance of net worth requirements of P900 million. Provided however that for all insurance companies who are not compliant with the net worth requirements prescribed under the amended Code before the declaration of the enhanced community quarantine, they are required to put up additional funds to cover the deficiency before availing the relief.

As at December 31, 2020 and 2019, the Branch is fully compliant with the minimum statutory net worth requirement (see RBC requirements section below).

As a branch office of a foreign company, the Branch is subject to minimum capital of US\$200,000.

As at December 31, 2020 and 2019, the Branch has a statutory deposit amounting to P509,241,378 and P509,241,378, respectively, which is equivalent to approximately US\$10,595,950 and US\$10,012,611, respectively. As such, the Branch is compliant with the minimum capital requirement for branch offices.

As discussed in Note 4, for the year ended December 31, 2020 there was no transfer from the Branch's current account to the statutory deposit account (2019 - P217,000,000).

# (b) RBC requirements

On December 28, 2016, the IC issued CL No. 2016-68 which provides for the Amended RBC2 Framework with effect beginning January 1, 2017. The CL provides that the RBC ratio of a non-life insurance company is calculated by dividing the total available capital by the RBC requirement. Total available capital is the aggregate of Tier 1 and Tier 2 capital minus deductions and subject to applicable limits and deductions prescribed by the IC.

The non-life RBC requirement considered the following components set by the IC:

- credit risk capital charge;
- · insurance risk capital charge;
- market risk capital charge for equities;
- market risk capital charge for other than equities;
- · operational risk capital charge; and,
- catastrophe risk capital charge.

The minimum RBC ratio is to be established at 100%. All non-life insurance companies are required to maintain the minimum RBC ratio and not fail the trend test. Failure to meet the minimum RBC ratio will trigger regulatory intervention by the IC.

On the same date, the IC issued CL No. 2016-69 which provides that on the following year of implementation of the Amended RBC2 Framework, the RBC requirement will be relaxed to consider the level of sufficiency to be 95th percentile for year 2017, 97.5th percentile for year 2018 and 99.5th percentile for year 2019.

In addition to the regulatory relief on net worth requirements prescribed by the IC though CL No. 2020-60 issued on May 15, 2020, the IC has provided further guidelines on the implementation of the Amended RBC framework for the calendar year 2020 in order for insurance companies to better utilize their capital requirements while they continue to work on their recovery from the implications of the pandemic. Applying the revised regulatory intervention on the RBC ratio, no regulatory action is needed for the Branch as its RBC ratio as at December 31, 2019, before the declaration of the enhanced community quarantine, is over 100%.

The following table shows how the RBC ratio was determined by the Branch in 2020 and 2019 based on the amended RBC2 framework:

	2020	2019
Total available capital	1,366,931,496	1,334,949,291
RBC requirement	213,681,460	213,690,972
Capital adequacy ratio (CAR)/RBC ratio	640%	625%

The Branch is in compliance with the requirements of the RBC2 Framework as at December 31, 2020 and 2019.

#### 21 Summary of significant accounting policies

The principal accounting policies applied in the preparation of these financial statements are set out below. These policies have been consistently applied to both years presented, unless otherwise stated.

# 21.1 Basis of preparation

The financial statements of the Branch have been prepared in accordance with PFRS. The term PFRS in general includes all applicable PFRS, PAS, and interpretations of the PIC, Standing Interpretations Committee ("SIC") and International Financial Reporting Interpretations Committee ("IFRIC") which have been approved by the Financial Reporting Standards Council ("FRSC") and adopted by the SEC.

The financial statements have been prepared under the historical cost basis, except for AFS financial assets and plan assets which have been measured at fair value.

The preparation of financial statements in conformity with PFRS requires the use of certain critical accounting estimates. It also requires management to exercise its judgment in the process of applying the Branch's accounting policies. The areas involving higher degree of judgment or complexity, or areas where assumptions and estimates are significant to the financial statements are disclosed in Note 19.

## Changes in accounting policy and disclosures

(a) Amendments to existing standards and the revised Conceptual Framework adopted by the Branch

The Branch has adopted the following amendments to existing standards and the revised Conceptual Framework starting January 1, 2020:

 Amendments to PAS 1, Presentation of Financial Statements, and PAS 8, Accounting Policies, Changes in Accounting Estimates and Errors, Definition of Material

The amendments refine the definition of material in PAS 1 and align the definitions used across PFRSs and other pronouncements. They are intended to improve the understanding of the existing requirements rather than to significantly impact an entity's materiality judgments.

The adoption of the above amendments did not impact the financial statements of the Branch.

• Amendments to PFRS 16, Leases, COVID-19 related Rent Concessions

As a result of the COVID-19 pandemic, rent concessions have been granted to lessees. Such concessions might take a variety of forms, including payment holidays and deferral of lease payments. The amendment, effective June 1, 2020, provides lessees with an option to treat qualifying rent concessions in the same way as they would if they were not lease modifications. In many cases, this will result in accounting for the concessions as variable lease payments in the period in which they are granted.

The adoption of the above amendments did not impact the financial statements of the Branch.

Adoption of the Revised Conceptual Framework for Financial Reporting

The revised Framework includes the following changes:

- increasing the prominence of stewardship in the objective of financial reporting
- reinstating prudence as a component of neutrality
- defining a reporting entity, which may be a legal entity, or a portion of an entity
- revising the definitions of an asset and a liability
- removing the probability threshold for recognition and adding guidance on derecognition
- adding guidance on different measurement basis, and
- stating that profit or loss is the primary performance indicator and that, in principle, income and expenses in other comprehensive income should be recycled where this enhances the relevance or faithful representation of the financial statements.

No changes will be made to any of the current accounting standards. However, entities that rely on the Framework in determining their accounting policies for transactions, events or conditions that are not otherwise dealt with under the accounting standards will need to apply the revised Framework from January 1, 2020.

The adoption of the revised Framework did not have a material impact on the financial statements of the Branch.

(b) New standards, amendments to existing standards and interpretations not yet effective and not early adopted by the Branch

A number of new standards, amendments to existing standards and interpretations are effective for annual periods beginning after January 1, 2020 and have not been applied in preparing these financial statements. Except as otherwise indicated, none of these is expected to have a significant effect on the financial statements. Those which may be relevant to the Branch are set out below:

• PFRS 9, Financial instruments. PFRS 9 deals with the classification, measurement and impairment of financial instruments, as well as hedge accounting.

PFRS 9 replaces the multiple classification and measurement models for financial assets in PAS 39, *Financial Instruments: Recognition and Measurement*, with a single model that has three classification categories: amortized cost, fair value through OCI ("FVOCI"), and fair value through profit or loss ("FVTPL"). Classification under PFRS 9 is driven by the entity's business model for managing and holding the financial assets and whether the contractual characteristics of these financial assets represent solely payments of principal and interest ("SPPI") on the outstanding amount. Investments in equity instruments are required to be measured at FVTPL with the irrevocable option at inception to present changes in fair value in OCI.

The classification and measurement of financial liabilities under PFRS 9 remains the same as in PAS 39 except where an entity has chosen to measure a financial liability at FVTPL. For such liabilities, changes in fair value arising from changes in the entity's own credit risk are presented separately in OCI.

The impairment rules of PFRS 9 introduce an 'expected credit loss' model that replaces the 'incurred credit loss' model used in PAS 39. Such new impairment model will generally result in earlier recognition of losses compared to PAS 39.

The hedging rules of PFRS 9 better align hedge accounting with an entity's risk management strategies. Also, some of the prohibitions and rules in PAS 39 are removed or changed, making hedge accounting easier or less costly to achieve for many hedges.

# Deferral of adoption of PFRS 9

The Branch has elected to apply the temporary option since it satisfies the following criteria:

- The Branch has not previously applied any versions of PFRS 9; and,
- The Branch's activities are predominantly connected with insurance at annual reporting date that immediately precedes April 1, 2016, i.e., December 31, 2015, based on the eligibility assessment that:
  - the carrying amount of liabilities arising from contracts within the scope of PFRS 4 is greater than 90% of the total carrying amount of all its liabilities; or,
  - the carrying amount of liabilities arising from contracts within the scope of PFRS 4 is less than 90% and the total carrying amount of liabilities connected with insurance is equal to or less than 90% but greater than 80% of the total carrying amount of all its liabilities.

The Branch made the assessment based on the financial position as at December 31, 2015, concluding that the carrying amount of the Branch's liabilities arising from contracts within the scope of PFRS 4 was significant compared to the total carrying amount of all its liabilities. The percentage of the total carrying amount of its liabilities connected with insurance relative to the total carrying amount of all its liabilities as at December 31, 2015 is assessed to be 86%. After the date of eligibility assessment, there has been no change in the Branch's activities that requires a reassessment of the eligibility assessment.

All of the Branch's financial assets, excluding those financial assets that are defined as 'held-for-trading' or that are managed and evaluated on a fair value basis (AFS equity securities), are with contractual terms that give rise on specified dates to cash flows that are solely payments of principal and interest on the principal amount outstanding. As at reporting date, the financial assets that are carried at fair value, are shown in Note 20.2. Changes in the fair value of the financial assets for the year ended December 31, 2020 and 2019 are disclosed in Note 4. Information about the credit risk exposure of these assets is disclosed in Note 20.1(b).

#### Expected impact upon adoption

On the adoption date of PFRS 9, the Branch will be required to consider the business model objective for holding financial instruments and the nature of the cash flow characteristics of the financial instruments held. These may be impacted by the basis of measurement of the Branch's insurance liabilities at the time when PFRS 9 is adopted.

The Branch has embarked on PFRS 9 Implementation Project (the "PFRS 9 Project") to enable the Branch to transition to PFRS 9 through its Head Office. The PFRS 9 Project is a collaborative undertaking primarily driven by the Head Office and participated in by various committees and working groups across Chubb Group.

The initial results of the impact assessment done by the PFRS 9 Project team on the classification and measurement of financial assets follow:

- Majority of the investments in debt instruments that are currently classified as AFS will satisfy the conditions for classification as at FVOCI; hence, there will be no change on the accounting for these investments.
- Most of the AFS equity securities will likely be measured at FVTPL. On adoption date, the change in fair value
  reserve for AFS financial assets under Accumulated OCI for these equity securities will be reclassified to profit or
  loss and the underlying equity securities will be carried at fair value with changes to fair value recognized in profit
  or loss
- Financial assets classified as loans and receivables under PAS 39 will remain at amortized cost under PFRS 9.

PFRS 9 will have no impact on the Branch's accounting for financial liabilities.

Based on the initial assessments performed to date, the Branch expects that the ECL model will not have a significant impact on the impairment provisioning for its receivables.

The new hedge accounting rules will not have a significant impact on the Branch as there are no formal hedge accounting relationships as of December 31, 2019 and 2020.

PFRS 17, Insurance Contracts (effective January 1, 2025).

PFRS 17 was issued in May 2018 as replacement for PFRS 4, Insurance Contracts. PFRS 17 represents a fundamental change in the accounting framework for insurance contracts requiring liabilities to be measured at a current fulfilment value and provides a more uniform measurement and presentation approach for all insurance contracts. It requires a current measurement model where estimates are re-measured each reporting period. Contracts are measured using the building blocks of (1) discounted probability-weighted cash flows, (2) an explicit risk adjustment, and (3) a contractual service margin ("CSM") representing the unearned profit of the contract which is recognized as revenue over the coverage period. The standard allows a choice between recognizing changes in discount rates either in the income statement or directly in other comprehensive income. The choice is likely to reflect how insurers account for their financial assets under PFRS 9, Financial instruments. An optional, simplified premium allocation approach is permitted for the liability for the remaining coverage for short duration contracts, which are often written by non-life insurers. The new rules will affect the financial statements and key performance indicators of all entities that issue insurance contracts or investment contracts with discretionary participation features. On March 17, 2020, the IASB has decided to further defer the effective date of the standard to annual reporting periods beginning on or after January 1, 2023. Taking into consideration the implications of the pandemic, the IC recognizes that the insurance industry has to realign its priority programs and focus on modifying its business operations under a new normal. The IC, through its CL No. 2018-69, has deferred the implementation of PFRS 17 for life insurance and non-life insurance industry to January 1, 2023. On May 18, 2020, the IC, through its CL No. 2020-62, has further deferred the implementation of PFRS 17 for life insurance and non-life insurance industry to January 1, 2025 or two (2) years after its effective date as decided by the IASB (i.e., January 1, 2023).

The Chubb Group, in coordination with the Branch's management, is currently reviewing the impact of PFRS 17 across its entire business and has established a project team to manage the implementation approach.

• Amendments to PAS 1, Presentation of Financial Statements, Classification of Liabilities as Current or Non-current

The narrow-scope amendments to PAS 1 clarify that liabilities are classified as either current or non-current, depending on the rights that exist at the end of the reporting period. Classification is unaffected by the expectations of the entity or events after the reporting date (e.g. the receipt of a waver or a breach of covenant). The amendments, effective January 1, 2023, also clarify what PAS 1 means when it refers to the 'settlement' of a liability. The amendments could affect the classification of liabilities, particularly for entities that previously considered management's intentions to determine classification and for some liabilities that can be converted into equity. They must be applied retrospectively in accordance with the normal requirements in PAS 8 Accounting Policies, Changes in Accounting Estimates and Errors.

Amendments to PAS 16, Property Plant and Equipment, Proceeds before intended use

The amendment to PAS 16, effective January 1, 2022, prohibits an entity from deducting from the cost of an item of *Property Plant and Equipment* any proceeds received from selling items produced while the entity is preparing the asset for its intended use. It also clarifies that an entity is 'testing whether the asset is functioning properly' when it assesses the technical and physical performance of the asset. The financial performance of the asset is not relevant to this assessment. Entities must disclose separately the amounts of proceeds and costs relating to items produced that are not an output of the entity's ordinary activities.

 Amendments to PAS 37, Provisions, Contingent Liabilities and Contingent Assets, Onerous Contracts - Cost of Fulfilling a Contract

The amendment to PAS 37, effective January 1, 2022, clarifies that the direct costs of fulfilling a contract include both the incremental costs of fulfilling the contract and an allocation of other costs directly related to fulfilling contracts. Before recognizing a separate provision for an onerous contract, the entity recognizes any impairment loss that has occurred on assets used in fulfilling the contract.

Annual Improvements to PFRS Standards 2018-2020

The following improvements were finalized in May 2020:

- PFRS 9, Financial Instruments, clarifies which fees should be included in the 10% test for derecognition of financial liabilities.
- PFRS 16, *Leases*, amendment to remove the illustration of payments from the lessor relating to leasehold improvements, to remove any confusion about the treatment of lease incentives.

There are no other standards, amendments to existing standards and interpretations that are not yet effective and that would be expected to have a material impact on the Branch's financial statements in the current or future reporting periods and on foreseeable future transactions.

# 21.2 Cash and cash equivalents

Cash and cash equivalents include cash on hand, deposits held at call with banks and other short-term, highly liquid investments with original maturities of three months or less from the date of acquisition and that are subject to insignificant risk of changes in value.

# 21.3 Financial instruments

A financial instrument is any contract that gives rise to a financial asset of one entity and a financial liability or equity instrument of another entity.

# 21.3.1 Classification

The Branch classifies its financial assets and liabilities according to the categories described below. The classification depends on the purpose for which the financial assets and liabilities were acquired or incurred. Management determines the classification of its financial assets and liabilities at initial recognition.

#### (a) Financial assets

The Branch classifies its financial assets in the following categories: (i) at FVTPL, (ii) loans and receivables, (iii) held-to-maturity ("HTM") investments, and (iv) AFS financial assets.

In 2020 and 2019, the Branch has not classified any of its financial assets as at FVTPL or as HTM investments.

# (i) Loans and receivables

Loans and receivables are non-derivative financial assets with fixed or determinable payments and fixed maturities that are not quoted in an active market. They are not entered into with the intention of immediate or short-term resale and are not classified as held-for-trading, designated as AFS or at FVTPL.

The Branch's loans and receivables consist of Cash and cash equivalents (Note 2), Receivables, net (Note 3), Reinsurance recoverable on unpaid losses (Note 5), and refundable service deposits, refundable lease deposit, receivables from employees and security fund included within Other assets (Note 8).

## (ii) AFS financial assets

AFS financial assets are non-derivative financial assets that are designated as such or do not qualify to be classified or designated as financial assets at FVTPL, HTM investments or loans and receivables. They are purchased and held indefinitely and may be sold in response to liquidity requirements or changes in market conditions. These include government debt securities and equity investments.

#### (b) Financial liabilities

The Branch classifies its financial liabilities in the following categories: (i) financial liabilities at FVTPL (including financial liabilities held for trading and those that designated at fair value); and (ii) financial liabilities at amortized cost.

The Branch did not hold financial liabilities at FVTPL as at and for the years ended December 31, 2020 and 2019.

#### Other financial liabilities at amortized cost

Issued financial instruments or their components, which are not designated as financial liabilities at FVTPL are classified as other financial liabilities, where the substance of the contractual arrangement results in the Branch having an obligation either to deliver cash or another financial asset to the holder, or to satisfy the obligation other than by the exchange of a fixed amount of cash or another financial asset for a fixed number of own equity shares.

Financial liabilities at amortized cost include Losses and claims payable (Note 9), Due to ceding companies and reinsurers (Note 5), Funds held for reinsurers (Note 5), and Accounts payable and other financial liabilities (Note 10) (other than liabilities covered by other accounting standards, such as retirement benefit liability and income tax and other payables to government agencies).

# 21.3.2 Classification of financial instruments between debt and equity

A financial instrument is classified as debt, otherwise as equity, if it has a contractual obligation to:

- Deliver cash or another financial asset to another entity; or
- Exchange financial assets or financial liabilities with another entity under conditions that are potentially unfavorable to the Branch.

If the Branch does not have an unconditional right to avoid delivering cash or another financial asset to settle its contractual obligation, the obligation meets the definition of a financial liability.

Financial instruments are classified as liability or equity in accordance with the substance of the contractual arrangement. Interest, dividends, gains and losses relating to a financial instrument or a component that is a financial liability, are reported as expense or income. Distributions to holders of financial instruments classified as equity are charged directly to equity, net of any related income tax benefits.

# 21.3.3 Recognition and measurement

## (a) Initial recognition and measurement

Financial instruments are recognized in the statement of financial position when the Branch becomes a party to the contractual provisions of the instrument. Purchases or sales of financial assets that require delivery of assets within the time frame established by regulation or convention in the marketplace are recognized on the trade date, which is the date when the Branch commits to purchase or sell the asset.

Financial instruments are recognized initially at fair value of the consideration given (in case of an asset) or received (in the case of liability). Financial assets and liabilities not carried at FVTPL are initially recognized at fair value plus transaction costs. Financial assets and liabilities carried at FVTPL are initially recognized at fair value, and transaction costs are recognized as expense in profit or loss.

## Day 1 profit

Where the transaction price in a non-active market is different from the fair value from other observable current market transactions of the same instrument, or based on a valuation technique whose variables include only data from observable market, the Branch recognizes the difference between the transaction price and fair value (a "Day 1" profit) in profit or loss, unless it qualifies for recognition as some other type of asset. In cases where the data used is not observable, the difference between the transaction price and model value is only recognized in profit or loss when the inputs become observable or when the instrument is derecognized. For each transaction, the Branch determines the appropriate method of recognizing the Day 1 profit amount.

#### (b) Subsequent measurement

AFS financial assets are subsequently carried at fair value. When the fair value of AFS financial assets cannot be measured reliably because of lack of reliable estimates of future cash flows and discount rates necessary to calculate the fair value of unquoted equity instruments, these investments are carried at cost.

The effective yield component of AFS debt securities, as well as the foreign exchange gains and losses on foreign currency denominated AFS debt securities, is recognized in profit or loss. Interest earned on holding AFS debt financial assets are reported as interest income within Finance income, net, using the effective interest rate. Dividends earned on holding AFS equity financial assets are recognized in profit or loss as dividend income when the right of payment has been established. The unrealized gains and losses arising from the fair valuation of AFS financial assets are reported as part of accumulated other comprehensive income in the statement of financial position.

The losses arising from impairment of such investments are recognized as Provision for impairment losses in profit or loss. When the security is disposed of, the cumulative gain or loss previously recognized in equity is recognized as Gain on sale of assets in profit or loss.

Dividends on AFS equity securities are recognized on dividend declaration date, the date when the Branch's right to receive payment is established.

Loans and receivables are subsequently measured at amortized cost using the effective interest rate method, less allowance for impairment, if any. Amortized cost is calculated by taking into account any discount or premium on acquisition and fees that are an integral part of the effective interest rate. The amortization is included in Finance income, net in profit or loss. The losses arising from impairment of such loans and receivables are recognized in Provision for impairment losses in profit or loss.

For all financial instruments measured at amortized cost and interest-bearing financial instruments classified as AFS financial assets, interest income is recorded at the effective interest rate, which is the rate that exactly discounts estimated future cash receipts through the expected life of the financial instrument or a shorter period, where appropriate, to the net carrying amount of the financial asset. The calculation takes into account all contractual terms of the financial instrument (e.g., prepayment options), including any fees or incremental costs that are directly attributable to the instrument and are an integral part of the effective interest rate, but not future credit losses. The change in carrying amount is recorded as part of Finance income, net in profit or loss.

Once the recorded value of a financial asset or group of similar financial assets has been reduced due to an impairment loss, interest income continues to be recognized using the original effective interest rate applied to the new carrying amount.

Interest income from deposits and investments in government securities subject to final withholding tax are presented at gross amounts while the related taxes withheld are included in income tax expense.

Other financial liabilities are subsequently measured at amortized cost using the effective interest method.

#### 21.3.4 Impairment of financial assets

The Branch assesses at each reporting date whether a financial asset or group of financial assets is impaired. A financial asset or a group of financial assets is deemed to be impaired if, and only if, there is objective evidence of impairment as a result of one or more events that has occurred after the initial recognition of the asset (an incurred 'loss event') and that loss event (or events) has an impact on the estimated future cash flows of the financial asset or the group of financial assets that can be reliably estimated. Evidence of impairment may include indications that the borrower or a group of borrowers is experiencing significant financial difficulty, default or delinquency in interest or principal payments, the probability that they will enter bankruptcy or other financial reorganization, and where observable data indicate that there is measurable decrease in the estimated future cash flows, such as changes in arrears or economic conditions that correlate with defaults.

#### (a) Loans and receivables

For loans and receivables carried at amortized cost, the Branch first assesses whether objective evidence of impairment exists individually for financial assets that are individually significant, or collectively for financial assets that are not individually significant. If the Branch determines that no objective evidence of impairment exists for an individually assessed financial asset, whether significant or not, it includes the asset in a group of financial assets with similar credit risk characteristics and collectively assesses that group of financial assets for impairment. Assets that are individually assessed for impairment and for which an impairment loss is, or continues to be, recognized are not included in a collective assessment for impairment.

If there is objective evidence that an impairment loss has been incurred, the amount of loss is measured as the difference between the asset's carrying amount and the present value of the estimated future cash flows. The carrying amount of the asset is reduced through the use of an allowance account and the amount of loss is charged to profit or loss. Interest income continues to be recognized based on the original effective interest rate of the asset.

Loans, together with the associated allowance account, are written off when there is no realistic prospect of future recovery and all collateral has been realized. If, in a subsequent period, the amount of the estimated impairment loss decreases because of an event occurring after the impairment was recognized, the previously recognized impairment loss is reversed. Any subsequent reversal of an impairment loss is recognized in profit or loss, to the extent that the carrying value of the asset does not exceed its amortized cost at the reversal date.

The present value of the estimated future cash flows is discounted at the financial asset's original effective interest rate. Time value is generally not considered when the effect of discounting is not material. If a loan has a variable interest rate, the discount rate for measuring any impairment loss is the current effective interest rate, adjusted for the original credit risk premium. The calculation of the present value of the estimated future cash flows of a collateralized financial asset reflects the cash flows that may result from foreclosure less costs for obtaining and selling the collateral, whether or not foreclosure is probable.

For the purpose of a collective evaluation of impairment, financial assets are grouped on the basis of such credit risk characteristics as type of borrower, collateral type, past-due status and term. Future cash flows in a group of financial assets that are collectively evaluated for impairment are estimated on the basis of historical loss experience for assets with credit risk characteristics similar to those in the group. Historical loss experience is adjusted on the basis of current observable data to reflect the effects of current conditions that did not affect the period on which the historical loss experience is based, and to remove the effects of conditions in the historical period that do not exist currently.

#### (b) AFS financial assets carried at fair value

In the case of equity investments classified as AFS financial assets, impairment indicators would include a significant or prolonged decline in the fair value of the investments below the corresponding cost. Generally, the Branch treats a decline of 20% or more as 'significant' and a decline duration of greater than twelve months as 'prolonged'. Where there is evidence of impairment, the cumulative loss - measured as the difference between the acquisition cost and the current fair value, less any impairment loss on that financial asset previously recognized in profit or loss is removed from equity and recognized in profit or loss. Impairment losses on equity investments are not reversed through profit or loss. Increases in fair value after impairment are recognized directly in equity as part of OCI.

In the case of debt instruments classified as AFS financial assets, impairment is assessed based on the same criteria as financial assets carried at amortized cost. Future interest income is based on the reduced carrying amount and is accrued using the rate of interest used to discount future cash flows for the purpose of measuring impairment loss and is recorded in profit or loss. If, in the subsequent year, the fair value of a debt instrument increases and the increase can be objectively related to an event occurring after the impairment loss was recognized in profit or loss, the impairment loss is reversed through profit or loss.

#### 21.3.5 Derecognition

#### (a) Financial asset

A financial asset (or, where applicable a part of a financial asset or part of a group of similar financial assets) is derecognized when:

- The right to receive cash flows from the asset has expired;
- The Branch retains the right to receive cash flows from the asset, but has assumed an obligation to pay them in full without material delay to a third party under a 'pass-through' arrangement; or
- The Branch has transferred its rights to receive cash flows from the asset and either (a) has transferred substantially all the risks and rewards of the asset, or (b) has neither transferred nor retained substantially all the risks and rewards of the asset, but has transferred control of the asset.

Where the Branch has transferred its right to receive cash flows from an asset and has neither transferred nor retained substantially all the risks and rewards of the asset nor transferred control of the asset, the asset is recognized to the extent of the Branch's continuing involvement in the asset. Continuing involvement that takes the form of a guarantee over the transferred asset is measured at the lower of the original carrying amount of the asset and the maximum amount of consideration that the Branch could be required to repay.

#### (b) Financial liability

A financial liability is derecognized when the obligation under the liability is discharged, cancelled or has expired. Where an existing financial liability is replaced by another from the same lender on substantially different terms, or the terms of an existing liability are substantially modified, such an exchange or modification is treated as a derecognition of the original liability and the recognition of a new liability, and the difference between the respective carrying amounts is recognized in profit or loss.

## 21.3.6 Offsetting

Financial assets and liabilities are offset and the net amount reported in the statement of financial position if, and only if, there is a legally enforceable right to offset the recognized amounts and there is an intention to settle on a net basis, or realize the asset and settle the liability simultaneously. The legally enforceable right must not be contingent on future events and must be enforceable in the normal course of business and in the event of default, insolvency or bankruptcy of the Branch or the counterparty.

As at December 31, 2020 and 2019, there are no financial assets and liabilities that have been offset.

#### 21.4 Fair value measurement

Fair value is the price that would be received to sell an asset or paid to transfer a liability in an orderly transaction between market participants at the measurement date.

The fair value of financial and non-financial liabilities takes into account non-performance risk, which is the risk that the entity will not fulfill an obligation.

The Branch classifies its fair value measurements using a fair value hierarchy that reflects the significance of the inputs used in making the measurements. The fair value hierarchy has the following levels:

- quoted prices (unadjusted) in active markets for identical assets or liabilities (Level 1);
- inputs other than quoted prices included within Level 1 that are observable for the asset or liability, either directly (that is, as prices) or indirectly (that is, derived from prices) (Level 2); and
- inputs for the asset or liability that are not based on observable market data (that is, unobservable inputs) (Level 3).

The appropriate level is determined on the basis of the lowest level input that is significant to the fair value measurement.

In certain cases, the inputs used to measure fair value may fall into different levels of the fair value hierarchy. In such cases, the level in the fair value hierarchy within which the fair value measurement in its entirety falls is determined based on the lowest level input that is significant to the fair value measurement in its entirety. The Branch's assessment of the significance of a particular input to the fair value measurement in its entirety requires judgment. In making the assessment, the Branch considers factors specific to the asset or liability.

#### 21.5 Classification of insurance contracts

Insurance contracts are contracts that transfer significant insurance risk. Such risks include the possibility of having to pay benefits on the occurrence of an insured event. The Branch may also transfer insurance risk in insurance contracts through its reinsurance arrangements, to hedge against a greater possibility of claims occurring than expected. As a general guideline, the Branch defines as significant insurance risk the possibility of having to pay benefits on the occurrence of an insured event that are at least 10% more than the benefits payable if the insured event did not occur.

#### 21.6 Insurance contracts

#### 21.6.1 Product classification

Insurance contracts are defined as those contracts under which the Branch (the "insurer") accepts significant insurance risk from another party (the "policyholder") by agreeing to compensate the policyholder if a specified uncertain future event (the "insured event") adversely affects the policyholder. As a general guideline, the Branch defines insurance risk as significant if the insured event could cause an insurer to pay significant additional benefits even if the insured event is extremely unlikely to happen.

Insurance contract can also transfer financial risk. Financial risk is the risk of a possible future change in one or more of a specified interest rate, security price, commodity price, foreign exchange rate, index of price or rates, a credit rating or credit index or other variable.

Investment contracts mainly transfer financial risk but can also transfer insignificant insurance risk.

Once a contract has been classified as an insurance contract, it remains an insurance contract for the remainder of its lifetime even if the insurance risk reduces significantly during this period, unless all rights and obligations are extinguished or expire. Investment contracts can, however, be reclassified as insurance contracts after inception if the insurance risk becomes significant.

Insurance contracts of the Branch include A&H, fire and allied perils, engineering, directors and officers, general liability, personal lines, and marine insurance contracts. Long-term insurance contracts consist of policies with terms of 12 months or more, while short term insurance contracts consist of policies with terms of less than 12 months.

#### 21.6.2 Revenue recognition

Revenue is recognized to the extent that it is probable that the economic benefits will flow to the Branch and the revenue can be reliably measured. The following specific recognition criteria must also be met before revenue is recognized:

# (a) Premium revenue

#### (i) Direct business

Gross premiums written are recognized at the inception date of the risks underwritten and are earned over the period of the contracts in proportion to the amount of insurance protection provided. Premiums are earned using the 24th method. The portion of gross premiums written that relates to the unexpired periods of the policies at year-end is accounted for as reserve for unearned premiums in the liability section of the statement of financial position (Note 9).

#### (ii) Inward reinsurance business

Gross premiums written are recognized based on the date of notification of inception of the underlying risks underwritten and are earned over the period of cover in accordance with the incidence of risk using the 24th method. The portion of the gross premiums written that relates to the unexpired periods of the policies at year-end is referred to as unearned premiums and reported as part of reserve for unearned premiums in the liability section of the statement of financial position (Note 9).

# (iii) Outward reinsurance business

The related ceded reinsurance premiums that pertain to the unexpired periods at year-end are reported as deferred reinsurance premiums in the asset section of the statement of financial position.

The net change in the reserve for unearned premiums and deferred reinsurance premiums during the reporting period is recognized in profit or loss.

# (b) Commission income

Reinsurance commissions are recognized as revenue over the period of the contracts using the 24th method. The portion of the commissions that relates to the unexpired periods of the policies at the reporting date is accounted for as Deferred commission income in the liabilities section of the statement of financial position (Note 9).

Commission income is recognized upon acceptance of the premium cession by reinsurers and earned in proportion to premium revenue recognized. The amount deferred to future periods is reported in the liability section of the statement of financial position as part of deferred commission income.

# 21.6.3 Deferred acquisition costs

Commission and other acquisition costs incurred during the financial period that vary with and are related to securing new insurance contracts and/or renewing existing insurance contracts, but which relates to subsequent financial periods, are deferred to the extent that they are recoverable out of future revenue margins. All other acquisition costs are recognized as an expense when incurred.

Subsequent to initial recognition, these costs are amortized in proportion to premium revenue recognized. Amortization is reported as part of Commission expense in statement of total comprehensive income. The unamortized acquisition costs are shown as Deferred acquisition costs in the assets section of the statement of financial position.

An impairment review is performed at each reporting date or more frequently when an indication of impairment arises. The carrying value is written down to the recoverable amount and the impairment loss is charged to profit or loss. The deferred acquisition cost is also considered in the liability adequacy test for each reporting period.

## 21.6.4 Insurance contract liabilities

Insurance contract liabilities are recognized when the contracts are entered into and the premiums are charged, or when claims have been incurred. The Branch's insurance contract liabilities consist of premium liabilities and claims liabilities.

Premium liabilities and claims liabilities as at December 31, 2020 and 2019 are valued based on the provisions of CL 2018-18, respectively (Note 9).

The liability is derecognized when the contract has expired, is discharged or is cancelled.

#### (a) Premium liabilities

The proportion of written premiums, gross of commissions payable to intermediaries, attributable to subsequent periods or to risk that have not yet expired, is deferred as provision for unearned premiums using the 24th method.

The change in provision for unearned premiums is taken to profit or loss in the order that revenue is recognized over the period of risk. Further provision is made to cover any deficiency to the extent that the URR exceeds the UPR, net of DAC. The URR represents the premiums to match future claims and expenses in the unexpired coverage period of in-force contracts. The future claims and expenses are adjusted for potential changes or uncertainties.

# (b) Claims liabilities (losses and claims payable)

These liabilities are known as the outstanding claims provisions, which are based on the estimated ultimate cost of all claims incurred but not settled at the reporting date, whether reported or not, together with related claims handling costs and reduction for the expected value of salvage and other recoveries.

Although the Branch takes all reasonable steps to ensure that it has appropriate information regarding its claim exposures, given the uncertainty in establishing claims provisions, it is likely that the final outcome will be different from the original liability established. Delays can be experienced in the notification and settlement of certain types of claims, therefore, the ultimate cost of which cannot be known with certainty at the reporting date. To ensure local regulatory compliance, the Branch engaged an external actuary to review the analysis and certify the reasonableness of the reserves. The Branch does not discount liabilities for unpaid claims.

The liability is calculated at the reporting date using a range of standard actuarial claim projection techniques based on empirical data and current assumptions that may include a MfAD. No provision for catastrophic reserves is recognized unless the catastrophe is sustained at reporting period.

The IBNR reserve is generally subject to a greater degree of uncertainty than the estimation of the cost of settling claims already notified to the Branch, where more information about the claim event is generally available. It includes an allowance for any consistent under or over-estimation in the case reserves. The IBNR review is conducted on a class of business basis. The in-house actuarial team conducts the assessment which is subject to an internal peer review process. Standard actuarial methodologies are used to evaluate and determine the IBNR reserves for all areas of the business including loss development methods and the analysis of individual cases in more volatile lines as appropriate.

The Branch's actuaries determine and select the most appropriate actuarial method to adopt for each business class. They also determine the appropriate segmentation of data from which the adequacy of the reserve can be established. A point estimate is determined from these detailed reviews and the sum of these point estimates for each class of business provides the overall actuarial point estimate for the IBNR reserve for the Branch.

The ultimate process by which the actual carried reserves are determined takes into account both the actuarial point estimate and numerous other internal and external factors such as claims initiatives and economic conditions in the Philippines.

## 21.6.5 Salvage and subrogation reimbursements

Some insurance contracts permit the Branch to sell property acquired (usually damaged) in settling a claim (i.e., salvage). The Branch may also have the right to pursue third parties for payment of some or all costs (i.e., subrogation).

Subrogation reimbursements are also considered as an allowance in the measurement of the insurance liability for claims and are recognized in other assets when the liability is settled. The allowance is the assessment of the amount that can be recovered from the action against the liable third party.

## 21.6.6 Claims and loss adjustment expenses

Claims and loss adjustment expenses are charged against profit or loss as incurred based on the estimated liability for compensation owed to contract holders or third parties damaged by the contract holders. They include direct and indirect claims settlement costs and arise from events that have occurred up to the year-end date even if they have not yet been reported to the Branch. The Branch does not discount its liabilities for unpaid claims.

Liabilities for unpaid claims costs including those for IBNR are estimated and accrued and considers actual claims reported for a specified period that applies to policies and claims at reporting date. The liabilities for unpaid claims are based on the estimated ultimate cost of settling the claims using the input of assessment for individual cases reported to the Branch. The method of determining such estimates and establishing reserves is continually reviewed and updated. Changes in estimates of claims costs resulting from the continuous review process and differences between estimates and payments for claims are recognized in profit or loss in the year in which the estimates are changed or payments are made.

Estimated recoveries on settled and unsettled claims are evaluated in terms of estimated realizable values of the salvage recoverable and deducted from the liability for unpaid claims. Outstanding claims and IBNR are presented in the liability section of the statement of financial position, as part of Losses and claims payable.

# 21.6.7 Losses and claims, net

Insurance claims consists of claims paid to policyholders, which include changes in the valuation of insurance contract liabilities, except for changes in the unearned premium provision which are recorded in premium income. Insurance claims are recorded on the basis of notifications received.

# 21.6.8 Liability adequacy test

At each reporting date, liability adequacy tests are performed, to ensure the adequacy of insurance contract liabilities, net of related DAC. In performing the test, current best estimates of future cash flows and claims handling and policy administration expenses are used. Changes in expected claims that have occurred, but which have not been settled, are reflected by adjusting the liability for claims and future benefits. Any inadequacy is immediately charged to profit or loss by establishing an unexpired risk provision for losses arising from the liability adequacy tests. The liability adequacy test is addressed by the current premium valuation method used by the Branch for its premium liabilities.

#### 21.7 Reinsurance contracts held

Contracts entered by the Branch with reinsurers which compensate the Branch for losses and meet the classification requirements for insurance contracts are classified as reinsurance contracts held. Insurance contracts entered into by the Branch under which the contract holder is another insurer (inward reinsurance) are classified as insurance contracts. Contracts that do not meet these classification requirements are classified as financial assets.

The benefits to which the Branch is entitled under its reinsurance contracts held are recognized as reinsurance assets. These assets consist of deferred reinsurance premiums and reinsurance recoverable on unpaid losses. Amounts recoverable from reinsurers are measured consistently with the amounts associated with the reinsured insurance contracts and in accordance with the terms of each reinsurance contract. Reinsurance liabilities are primarily premiums payable for reinsurance contracts and are recognized as an expense upon recognition of related premiums.

The Branch assesses its reinsurance assets for impairment annually. If there is objective evidence that the reinsurance asset is impaired, the Branch reduces the carrying amount of the reinsurance assets to their recoverable amount and recognizes the impairment in profit or loss. The Branch gathers objective evidence that reinsurance assets are impaired using the same process adopted for loans and receivables (Note 21.3.4). Impairment is also calculated following the same method used for loans and receivables.

## (a) Funds held for reinsurers

These represent funds retained by the Branch out of reinsurance premiums payable to counterparty reinsurance companies.

# (b) Receivables and payables related to insurance contracts

Receivables and payables are recognized when rights and obligations arise. These include amounts due to and from agents, brokers and insurance contract holders.

If there is objective evidence that the insurance receivable is impaired, the Branch reduces the carrying amount of the insurance receivable accordingly and recognizes that impairment in profit or loss. The Branch gathers objective evidence that an insurance receivable is impaired using the same process adopted for loans and receivables (Note 21.3.4). Impairment is also calculated following the same method used for loans and receivables.

#### 21.8 Access fees and deferred service fees

The access rights paid by the Branch is recognized as an intangible asset as the Branch expects the agreement with Cebu Pacific to bring future economic benefits to the Branch throughout the term of the agreement.

Access rights are carried at cost less accumulated amortization and impairment loss, if any. The access rights are amortized over a useful life of five (5) years.

Deferred service fees are recognized at fair value at the acquisition date and recognized in profit or loss as part of Service fees in a pattern similar to how deferred acquisition costs are recognized as commission expenses.

#### 21.9 Property and equipment

Property and equipment are stated at historical cost less accumulated depreciation and impairment. Historical cost includes expenditure that is directly attributable to the acquisition of the assets which includes its purchase price and any directly attributable costs of bringing the asset to its working condition and location for its intended use.

Subsequent costs such as costs of major renovations are included in the carrying amount of the asset or recognized as a separate asset, as appropriate, only when it is probable that future economic benefits associated with the items will flow to the Branch and the cost of the item can be measured reliably. All other repairs and maintenance are charged to profit or loss during the financial period in which they are incurred.

Depreciation and amortization is calculated on the straight-line method over the estimated useful lives of the related assets as follows:

Computer equipment	4-15 years
Furniture, fixtures and equipment	4 years
Office space	3 years
Leasehold improvements	5 years or lease term, whichever is shorter

The asset's residual values and useful lives are reviewed and adjusted as appropriate, at each reporting date. An asset's carrying amount is written down immediately to its recoverable amount if the asset's carrying amount is greater than its estimated recoverable amount.

An item of property and equipment is derecognized upon disposal or when no future economic benefits are expected from its use or disposal at which time the cost and their related accumulated depreciation are removed from the accounts. Any gains or losses on disposals are determined by comparing proceeds with carrying amount and are recognized in profit or loss

#### 21.10 Impairment of non-financial assets

At each reporting date, the Branch assesses whether there is any indication that its non-financial assets (i.e., property and equipment and other assets) may be impaired. When an indicator of impairment exists or when an annual impairment testing for an asset is required, the Branch makes an estimate of the asset's recoverable amount. Recoverable amount is the higher of an asset's or cash-generating unit's ("CGU") fair value less costs to sell and its value in use. It is determined for an individual asset, unless the asset does not generate cash inflows that are largely independent of those from other assets or groups of assets, in which case the recoverable amount is assessed as part of the CGU to which it belongs. Where the carrying amount of an asset (or CGU) exceeds its recoverable amount, the asset (or CGU) is considered impaired and is written down to its recoverable amount. In assessing value in use, the estimated future cash flows are discounted to their present value using a pre-tax discount rate that reflects current market assessments of the time value of money and the risks specific to the asset (or CGU).

An impairment loss is charged to profit or loss in the year in which it arises.

## 21.11 Payable to government agencies

Payable to government agencies are short-term statutory obligations to remit cash to the relevant government agencies and are recognized at the amounts withheld by the Branch in the ordinary course of doing its business. They are usually remitted by the Branch within the first three months following the reporting date.

# 21.12 Provisions and contingencies

Provisions for legal claims are recognized when: (a) the Branch has a present legal or constructive obligation as a result of past events; (b) it is more likely than not that an outflow of resources will be required to settle the obligation; and (c) the amount has been reliably estimated. Provisions are not recognized for future operating losses.

Where there are a number of similar obligations, the likelihood that an outflow will be required in settlement is determined by considering the class of obligations as a whole. A provision is recognized even if the likelihood of an outflow with respect to any one item included in the same class of obligations may be small.

Provisions are measured at the present value of the expenditures expected to be required to settle the obligation using a pre-tax rate that reflects current market assessments of the time value of money and the risks specific to the obligation. The increase in the provision due to passage of time is recognized as part of Finance income, net.

Contingent liabilities are not recognized in the financial statements but they are disclosed unless the possibility of an outflow of resources embodying economic benefits is remote. Contingent assets are not recognized in the financial statements unless realization of income is virtually certain, but they are disclosed in the notes to financial statements when an inflow of economic benefits is probable.

## 21.13 Employee benefits

# (a) Short-term benefits

The Branch recognizes a liability net of amount already paid and an expense for services rendered by employees during the accounting period. Short-term benefits given by the Branch to its employees include salaries and wages, social security contributions, short-term compensated absences and bonuses, and non-monetary benefits.

Short-term employee benefit obligations are measured on an undiscounted basis and are expensed as the related service is provided.

# (b) Retirement benefit obligation

The Branch has a defined benefit plan that covers substantially all of its employees. A defined benefit plan is a pension plan that defines an amount of retirement benefit that an employee will receive on retirement, usually dependent on one or more factors such as age, years of service and compensation.

The pension asset or liability recognized in the statement of financial position in respect of defined benefit retirement plan is the present value of the defined benefit obligation at the end of the reporting period less the fair value of plan assets. The defined benefit obligation is calculated annually by an independent actuary using the projected unit credit method. This method reflects services rendered by the employees up to the date of valuation and incorporates assumptions concerning the employees' projected salaries.

The present value of the defined benefit obligation is determined by discounting the estimated future cash outflows using interest rates of government bonds that are denominated in the currency in which the benefits will be paid, and that have terms to maturity approximating the terms of the related pension liability. The fair value of plan assets is based on the valuation of the retirement fund assets at the reporting dates.

Actuarial gains and losses arising from experience adjustments and changes in actuarial assumptions are charged or credited to equity in OCI in the period in which they arise. Past-service costs are recognized immediately in profit or loss.

#### (c) Bonus plans

The Branch recognizes a liability and an expense for 13th month and other bonuses based on a formula that takes into consideration the employee's current monthly salary. The Branch recognizes a provision when contractually obliged or where there is a past practice that has created a constructive obligation.

# (d) Share-based compensation

Staff costs include share-based compensation expenses arising from the grant of share-based awards to the high-performing employees of the Branch which are equity-settled. The details of the share-based awards available are described in Note 13.

The fair value of the employee services received in exchange for the grant of stock-based awards is recognized as an expense in the statement of total comprehensive income with a corresponding increase in the share-based reserve over the vesting period. The total amount to be recognized over the vesting period is determined by reference to the fair value of the share-based awards on the date of grant. Non-market vesting conditions are included in the estimation of the number of shares under options that are expected to become exercisable on the vesting date.

At each reporting date, the Branch revises its estimates of the number of shares under options that are expected to become exercisable on the vesting date as well as the number of shares that will vest on the vesting date and recognizes the impact of the revision of the estimates in the statement of total comprehensive income, with a corresponding adjustment to the share-based reserve over the remaining vesting period.

The Branch has recognized all equity compensation benefits as equity-settled, whereby all these employee benefit expenses are credited to "Share-based reserve" within Current account under Head Office account.

## 21.14 Head Office account

# (a) Statutory deposit

Statutory deposit includes the initial and additional inward remittances of the Head Office to the Branch which are transferred from the current account.

## (b) Current account

The current account represents accumulated income of the Branch and any inward remittances from the Head Office. As the need arises, the Branch transfers a portion of the account to the statutory deposit account.

#### 21.15 Interest and other income

Interest income on bank deposit is recognized on a time-proportion basis using the effective interest method. Other income, including foreign exchange gains, is recognized when earned.

# 21.16 Expenses

Expenses are recognized when incurred and is presented in the statement of total comprehensive income according to their nature.

#### 21.17 Taxation

The tax expense for the period comprises current and deferred tax. Tax is recognized in profit or loss, except to the extent that that it relates to items recognized in OCI or directly in equity. In this case, the tax is also recognized in OCI or directly in equity, respectively.

The current income tax charge is calculated on the basis of the tax laws enacted or substantively enacted at the reporting date. Management periodically evaluates positions taken in tax returns with respect to situations in which applicable tax regulation is subject to interpretation. It establishes provisions where appropriate on the basis of amounts expected to be paid to the tax authorities.

DIT is recognized on temporary differences arising between the tax bases of assets and liabilities and their carrying amounts in the financial statements. However, DIT is not accounted for if it arises from initial recognition of an asset or liability in a transaction other than a business combination that at the time of the transaction affects neither accounting nor taxable profit nor loss. DIT is determined using tax rates (and laws) that have been enacted or substantively enacted at the reporting date and are expected to apply when the related DIT asset is realized or the DIT liability is settled.

DIT assets are recognized for all deductible temporary differences, carry-forward of unused tax losses (NOLCO) and unused tax credits (excess MCIT) to the extent that it is probable that future taxable profit will be available against which the temporary differences, unused tax losses and unused tax credits can be utilized. The Branch re-assesses at each reporting date the need to recognize a previously unrecognized DIT asset.

DIT liabilities are recognized in full for all taxable temporary differences, except to the extent that the DIT liability arises from the initial recognition of goodwill.

DIT assets and liabilities are offset when there is a legally enforceable right to offset current tax assets against current tax liabilities and when the DIT assets and liabilities relate to income taxes levied by the same taxation authority on either the taxable entity or different taxable entities where there is an intention to settle the balances on a net basis.

## 21.18 Leases (the Branch is the lessee)

From January 1, 2019, assets and liabilities arising from a lease are initially measured on a present value basis. Interest expense is recognized in profit or loss over the lease period so as to produce a constant periodic rate of interest on the remaining balance of the liability for each period. The ROU asset is depreciated over the shorter of the asset's useful life and the lease term on a straight-line basis.

#### (a) Measurement of lease liabilities

Lease liabilities include the net present value of the following lease payments:

- fixed payments (including in-substance fixed payments), less any lease incentives receivable;
- variable lease payment that are based on an index or a rate;
- amounts expected to be payable by the lessee under residual value guarantees;
- the exercise price of a purchase option if the lessee is reasonably certain to exercise that option; and
- payments of penalties for terminating the lease, if the lease term reflects the lessee exercising that option.

Lease payments to be made under reasonably certain extension options are also included in the measurement of the liability.

The lease payments are discounted using the interest rate implicit in the lease. If that rate cannot be readily determined, which is generally the case for the Branch's leases, the lessee's incremental borrowing rate is used, being the rate that the individual lessee would have to pay to borrow the funds necessary to obtain an asset of similar value to the ROU asset in a similar economic environment with similar terms, security and conditions.

To determine the incremental borrowing rate, the Branch:

- where possible, uses recent third-party financing received by the individual lessee as a starting point, adjusted to reflect changes in financing conditions since third party financing was received;
- uses a build-up approach that starts with a risk-free interest rate adjusted for credit risk for leases held for entities which do not have recent third-party financing; and
- makes adjustments specific to the lease (i.e. term, currency and security).

Lease payments are allocated between principal and interest expense. The interest expense is charged to profit or loss over the lease period so as to produce a constant periodic rate of interest on the remaining balance of the liability for each period.

#### (b) Measurement of ROU assets

ROU assets are measured at cost comprising the following: (a) the amount of the initial measurement of lease liability; (b) any lease payments made at or before the commencement date less any lease incentives received; (c) any initial direct costs; and (d) restoration costs.

ROU assets are depreciated over a period of three years (Note 21.9).

#### (c) Extension and termination options

In determining the lease term, management considers all facts and circumstances that create an economic incentive to exercise an extension option, or not exercise a termination option. Extension options (or periods after termination options) are only included in the lease term if the lease is reasonably certain to be extended (or not terminated). The lease term is reassessed if an option is actually exercised (or not exercised) or the Branch becomes obliged to exercise (or not exercise) it. The assessment of reasonable certainty is revised only if a significant event or a significant change in circumstances occurs, which affects this assessment, and that is within the control of the lessee.

#### (d) Lease modification

Lease modifications are accounted either as a separate lease or not a separate lease. The Branch accounts for the lease modification as a separate lease if both:

- the modification increases the scope of the lease by adding the right of use to one or more underlying assets; and
- the consideration for the lease increases by an amount commensurate with the stand-alone price for the increase in scope and any appropriate adjustments to that stand-alone price to reflect the circumstances of the particular contract.

For lease modification that is not accounted for a separate lease, at the effective date of lease modification, the Branch:

- allocates the consideration in the modified contract on the basis of the relative stand-alone price of the lease component and the aggregate stand-alone price of the non-lease components;
- determine the lease term of the modified lease;
- · remeasure the lease liability by discounting the revised lease payments using a revised discount rate.

The revised discount rate is determined as the interest rate implicit in the lease for the remainder of the lease term, or the lessee's incremental borrowing rate at the effective date of the modification, if the interest rate implicit in the lease cannot be readily determined.

For a lease modification that is not accounted for as a separate lease, the Branch accounts for the remeasurement of the lease liability by:

- decreasing the carrying amount of the right-of-use asset to reflect the partial or full termination of the lease for lease modifications that decrease the scope of the lease.
- making a corresponding adjustment to the right-of-use asset for all other lease modifications.

The Branch recognizes in profit or loss any gain or loss relating to the partial or full termination of the lease.

#### (e) Short-term leases and leases of low-value assets

Payments associated with short-term leases and leases of low-value assets are recognized on a straight-line basis as an expense in profit or loss. Short-term leases are leases with a lease term of 12 months or less. Low-value assets comprise IT-equipment and small items of office furniture.

## (f) Sublease arrangement

The Branch has an existing sublease agreement where it acts as a sub-lessor (intermediate lessor). The sublease is classified as a finance lease which transfers substantially all the risks and rewards from the ROU asset resulting from the head lease; otherwise, it is classified as an operating lease.

The Branch derecognizes the portion of the ROU asset relating to the head lease that is transferred to the sublessee and recognizes the net investment in the sublease (lease receivable); any difference between the ROU assets and the net investment in the finance sublease is recognized in profit or loss. At the commencement date, net investment in the finance lease is measured at an amount equal to the present value of lease payments for the underlying ROU assets during the lease term. The Branch recognizes finance income over the lease term, based on a pattern reflecting a constant period rate of return on the Branch's net investment in the lease.

## 21.19 Foreign currency transactions and translation

# (a) Functional and presentation currency

Items included in the financial statements are measured using the currency of the primary economic environment in which the Branch operates (the "functional currency"). The financial statements are presented in Philippine Peso, which is the functional and presentation currency of the Branch.

#### (b) Transactions and balances

Foreign currency transactions are translated into Philippine Peso using the exchange rates prevailing at the dates of the transaction. Foreign exchange gains or losses resulting from the settlement of such transactions and from the translation at year-end exchange rates of monetary assets and liabilities denominated in foreign currencies are recognized in profit or loss. Non-monetary items measured at historical cost denominated in a foreign currency are translated at exchange rate as at the date of initial recognition. Non-monetary items in a foreign currency that are measured at fair value are translated using the exchange rate at the date when the fair value is determined.

Changes in the fair value of monetary securities denominated in foreign currency classified as AFS are analyzed between translation differences resulting from changes in the amortized cost of the security, and other changes in the carrying amount of the security. Translation differences are recognized in profit or loss, and other changes in carrying amount are recognized in OCI.

Translation differences on non-monetary financial assets and liabilities are reported as part of the fair value gain or loss. Translation differences on non-monetary financial assets and liabilities such as equities classified as AFS are included in OCI.

## 21.20 Related party relationships and transactions

Related party relationship exists when one party has the ability to control, directly, or indirectly through one or more intermediaries, the other party or exercises significant influence over the other party in making financial and operating decisions. Such relationship also exists between and/or among entities which are under common control with the reporting enterprise, or between, and/or among the reporting enterprise and its key management personnel, directors, or its shareholders. In considering each possible related party relationship, attention is directed to the substance of the relationship, and not merely the legal form.

#### 21.21 Comparative information

Certain reclassifications have been made in the prior year to conform to the current year's presentation. The reclassifications did not change the reported net loss for the year 2019. Also, the reclassifications did not have an impact in the statement of financial position, statement of changes in Head Office account and statement of cash flows previously reported.

# 21.22 Subsequent events

Post year-end events that provide additional information about the Branch's position at the reporting date (adjusting events) are reflected in the financial statements. Post year-end events that are not adjusting events are disclosed in the notes to the financial statements when material.

## 22 Supplementary information required by the Bureau of Internal Revenue (BIR)

Below is the additional information required by RR No. 15-2010. This information is presented for purposes of filing with the BIR and is not a required part of the basic financial statements.

#### (a) Output VAT

Output VAT declared for the year ended December 31, 2020 and the revenues upon which the same was based consist of:

	Gross amount of revenues	Output VAT
Subject to 12% VAT (based on actual collection of premiums, net of returns)		
Premiums	869,557,160	104,346,859
Commission income and others	105,521,127	12,662,535
	975,078,287	117,009,394
Zero-rated sale of non-life policies	107,269,883	-
Exempt sale of non-life policies	375,723,719	-
	1,458,071,889	177,009,394

The gross revenues shown above are based on gross receipts of the Branch for VAT purposes while gross revenues in the statement of total comprehensive income are measured in accordance with the policy in Note 21.6.2.

The zero-rated premiums are related to sales of non-life policies to Philippine Economic Zone Authority, Subic Bay Metropolitan Authority, Board of Investments and other registered entities pursuant to BIR RR No. 16-2005, as amended. The exempt premiums, on the other hand, arose from sales of insurance policies that are subject to premium tax under Title V of the Tax Code.

As at December 31, 2020, output VAT payable (presented under accounts payable and accrued expenses) amounts to P27,245,749.

## (b) Input VAT

Movements in input VAT for the year ended December 31, 2020 follow:

	Amount
Beginning balance	7,492,861
Add: Current year's domestic purchases/payments for:	
Services lodged under other accounts	49,837,258
Goods other than for resale or manufacture	88,190
Less: Input tax allocable to exempt sale	(1,879,349)
Claims for tax credit/refund and other adjustments	(51,622,292)
•	3,916,668

Input VAT is presented under other assets in the statement of financial position as at December 31, 2020.

# (c) All other local and national taxes

All other local and national taxes paid and accrued for the year ended December 31, 2020 consist of:

	Paid	Accrued	Total
Documentary stamp tax	119,312,064	-	119,312,064
Premium tax	9,510,158	2,377,486	11,887,644
Local government taxes	2,946,769	2,709,550	5,656,319
Fire service tax	3,626,622	4,806,986	8,433,608
Community tax	5,000	· · · -	5,000
Mayor's permit	10,500	-	10,500
Others	11,940	_	11,940
	135,423,053	9,894,022	145,317,075

The above local and national taxes are lodged under taxes and licenses in general and administrative expenses except for premium taxes and a certain portion of documentary stamp taxes which are charged to the account of the policyholders. A portion of the local government taxes disclosed above is also charged to the account of the policyholders.

Accrued other local and national taxes, other than premium tax, are included as part of other taxes under accounts payable and accrued expenses in the statement of financial position as at December 31, 2020.

Accrued premium tax is recorded under accounts payable and accrued expenses in the statement of financial position as at December 31, 2020.

## (d) Withholding taxes

Withholding taxes paid and accrued and/or withheld for the year ended December 31, 2020 consist of:

	Paid	Accrued	Total
Withholding tax on compensation	24,915,496	1,481,776	26,397,272
Expanded withholding tax	21,129,130	1,773,207	22,902,337
Fringe benefit tax	2,718,518	5,665,433	8,383,951
	48,763,144	8,920,416	57,683,560

Accrued withholding taxes are included as part of other taxes under accounts payable and accrued expenses in the statement of financial position as at December 31, 2020.

As at December 31, 2020, total outstanding creditable withholding taxes (presented under other assets) amounts to P28,875,280.

# (e) Tax assessments and cases

The taxable years that are still open for tax examination relate to years 2017 and 2019. The Branch received a Letter of Authority (LOA) for taxable year 2018 on February 3, 2021. The Branch already provided the required documents and schedules but, as at reporting date, the BIR has no response yet.

The Branch has no outstanding tax cases under preliminary investigation, litigation and/or prosecution in courts or bodies outside the BIR as at December 31, 2020.

# (f) Others

The Branch is not subject to any other taxes other than those described above.